

Board of Directors Report

on the individual financial statements prepared for the year ended December 31, 2011



CONTENT

1.	INTRODUCTION	3
2.	SECURITIES MARKET	4
3.	ECONOMIC ENVIRONMENT 2011	6
4.	EVOLUTION OF THE MAIN FINANCIAL INDICATORS	7
5.	COMMERCIAL ACTIVITY IN 2011	8
6.	FINANCIAL POSITION ANALYSIS	11
7.	HUMAN RESOURCES	16
8.	CORPORATE GOVERNANCE	17
9.	RISK MANAGEMENT	35
10	. SOCIAL AND ENVIRONMENTAL RESPONSIBILITY	39
11.	. PROFIT DISTRIBUTION AND DISCHARGE OF THE BOARD OF DIRECTORS	41



1. INTRODUCTION

This report was prepared in accordance with:

- Order of the National Bank of Romania ("NBR") no. 13/2008 for approval of Accounting Regulations according to the European Directives, applicable to credit institutions, non-bank financial institutions and Guarantee Fund for Bank Deposits;
- o National Securities Commission (CNVM) Regulation no.1/2006 related to issuers and security operations, amended on.

BRD - Groupe Société Générale profile

BRD - Groupe Societe Generale ("BRD" or "the Bank") was set up on December 1st, 1990 as an independent bank with the legal status of a joint-stock company and with the share capital mainly held by the Romanian State; by taking over the assets and liabilities of Banca de Investitii (the Investment Bank).

In March 1999, Société Générale (SG) buys a stake representing 51% of the share capital, increasing its holding of shares to 58.32% in 2004, through the acquisition of the residual stake from the Romanian State.

Starting 2001, BRD-Groupe Société Générale operates as an open joint-stock company, according to the legislation on trading companies, bank legislation, provisions of the Articles of Incorporation and the other internal regulations.

Identification data of BRD are:

- o **Head Office:** B-dul Ion Mihalache nr. 1-7, sect. 1, Bucuresti
- o **Tel/Fax:** 3016100 / 3016800
- o Sole registration number with the Trade Registry: R 361579
- o Order number with the Trade Registry: J40-608-1991
- Regulated market on which the issued securities are traded: Bucharest Stock Exchange 1st Category
- o Share capital subscribed and paid: 696.901.518 lei
- o The main characteristics of securities issued by the company: ordinary shares with a nominal value of 1 RON

According to articles 5 and 6 of Chapter II of the Articles of Incorporation, the Bank's object of activity can be summarized as being the performance of banking activities.



2. SECURITIES MARKET

Starting January 15th, 2001, the Bank's shares are listed on the Ist category of the Bucharest Stock Exchange and are included in the BET and BET-C indexes. The Bank's shares are ordinary, nominative, dematerialized and indivisible. According to the Articles of Incorporation, article 17, letter k, the shares of the Bank are traded freely on those capital markets set by General Assembly of the Shareholders ("AGA"), whereas complying with the legislation on the trade of shares issued by bank institutions.

The closing price of the BRD share on December 30, 2011, the last trading day of 2011, was of 10.71 RON/share. On the same date, the market capitalisation was 7,463.8 RON.

In addition, in November 2006, BRD issued bonds in RON, destined to non resident investors. The operation was performed on the Luxemburg market and amounts to RON 735 millions. The borrowing period was 5 years, and the interest rate was 7.75%. The bonds have been fully reimbursed in December 2011.

During 2011 BRD has not redeemed its shares.

Dividends

According to the Romanian legislation and the Articles of Incorporation, dividends are paid from the funds created for this purpose after the approval of the General Assembly of Shareholders ("AGA"), within maximum 60 days from the publication date of the AGA decision of approval of dividends in the Official Journal.

The net annual profit is distributed as dividends according to the decision of AGA. The change in the volume of approved and distributed dividends is presented as follows:

	2010	2009	2008
Distributable profit (RON million)	501	779	1,353
Total dividends (RON million)	125	195	508
Number of shares (millions)	697	697	697
Dividend per share (RON), nominal	0.1796	0.2795	0.7283
Distribution rate from distributable profit	25%	25%	37%

The distribution of dividends is made according to the General Assembly decision, upon the Board of Directors' proposal and it depends on the value of the distributable profit and on the future capitalization need of the Bank



2. SECURITIES MARKET (continued)

Payment of dividends

The dividends are distributed to the shareholders proportionally to their participation in the share capital. The dividend income is subject to withholding tax.

According to the Articles of Incorporation of the Bank, dividends are paid within no more than 2 months from the approval date of the annual financial statements for the year then ended, in cash or by bank transfer, according to the shareholders' decision.

Unclaimed dividends are prescribed within 3 years from the payment start date, according to legal provisions.

BRD started the payment of the 2010 dividends on June 10th, 2011.



3. ECONOMIC ENVIRONMENT 2011

The main macroeconomic factors that, in year 2011 had major impact on the banking activity:

- o The consumption prices index at the end of 2011, provided by the National Institute of Statistics is 3.14%, compared with December 31, 2010, reaching thus the target announced by the National Bank of Romania;
- o During 2011, the national currency has slightly depreciated compared to the euro by 0.8 %, in nominal terms;
- O During 2011 the Gross Domestic Product of Romania returned on a positive trend, the economic growth, in real terms, being of 2.5%, according to the data provided by the National Institute of Statistics;
- NBR has reduced, starting April 2011 the level of the minimum compulsory reserve, from 25% to 20% for foreign currencies resources, and maintained the level of 15% for RON;
- o In this context, NBR kept almost for the entire year the the monetary policy interest rate to 6,25%, and reduced its level by 25 bp in November 2011;
- o Increase in contribution to the Guarantee Fund of Deposits in Banking System (from 0,2% in 2010 to 0,3% in 2011) and set up of a supplementary special payment fund;

Thus, at the end of 2011 the Romanian banking system comprised 33 banks corporate Romanian entities and 8 branches of foreign banks, who owned assets worthing 354 billion RON and equity of 31 billion RON. According to the National Bank of Romania the domestic banking sector faced a difficult economic environment in 2011 as well, compounded in the latter part of the period under review by tensions stemming from the global sovereign debt crisis. The worsening of credit risk indicators led to renewed capital injections or, in some cases, to share capital reductions in order to cover losses. The banking sector overall continued to boast adequate capitalisation, as highlighted by the comfortable levels of solvency ratio (14.5%). The general risk ratio remaining on a downward path (to 43%) is indicative, however, of credit institutions' propensity for less risky investments, i.e. government securities, with adverse effects on profit ratios, given the declining returns on these investments. These developments and the higher provisioning costs triggered by the rise in non-performing loans made the banking sector further incur an overall loss, so that profitability indicators remained in negative territory in 2011 as well.

Credit activity during the year 2011 had a moderate nominal increase (5.4%) at banking system level, following lack of real signs of economic recovery.



4. EVOLUTION OF THE MAIN FINANCIAL INDICATORS

The 2011 financial results of BRD – Groupe Société Générale were influenced by both the persistence of a difficult economic environment and the changes occurred on the financial and banking market. BRD has tailored its strategy and operational measures to this context, managing to maintain its active customers' database and to enhance its operational efficiency.

The main elements of general assessment during 2011 are the following:

Ratio	2009	2010	2011
Gross operating income (RON million)	1,964	2,164	1,850
Net profit (RON million)	779	501	465
Return on equity (ROE)	19.4%	11.6%	9.9%
Cost/income ratio	42.6%	38.8%	42.7%
Capital adequacy ratio	13.2%	14.0%	14.7%
Non-performing loans ratio (1)	5.5%	9.1%	12.2%
Liquidity ratio (2)	1.64	1.46	1.41

 $^{^{(1)}}$ loans classified as "Loss 2" (90 days past due and/or legal action)/total loans

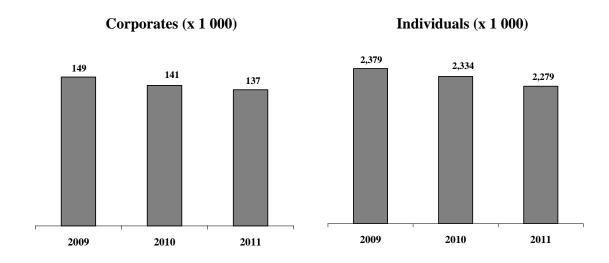
⁽²⁾ According to NBR regulations



5. COMMERCIAL ACTIVITY

Based on a strong network, with a flexible structure, BRD has continued in 2011 the actions for its optimizations. As at December 31th, 2011 the Bank had around 940 branches which ensured the distribution of its products throughout the whole country.

The clientele¹ base remains robust, with a slightly decreasing trend in the number of active individual client, which was reversed in the fourth quarter of 2011. Moreover, the commercial activity was focused on increasing the cross-selling rate (number of products/client) and clients' loyalty, strongly stimulated by the contribution of innovative products (cards "A la carte", contactless cards...) and internet baking.



The Group's commercial offer includes a complete portfolio of financial, banking products and consultancy and services designed for both private and corporates customers.

Evolution of deposits and loans to individuals was as follows:

				RON millions
	31.12.2009	31.12.2010	31.12.2011	2011/2010
Deposits	14,606	14,682	15,197	+4%
Loans	16,038	16,044	16,283	+1%

The lending activity slightly increased in 2011, in a still difficult economic environment, BRD Maintained positions on credits to households with a production mainly fueled by housing loans ("Prima casa") and refinancing programs ("Restart').

Individuals' deposits increased in 2011 by 4%, the increasing factor being the term deposits.

-

¹ Active clients are clients who have at least one operation in the last 3 months



5. COMMERCIAL ACTIVITY (continued)

Evolution of deposits and loans to corporates was as follows:

				RON millions
	31.12.2009	31.12.2010	31.12.2011	2011/2010
Deposits	14,919	15,212	14,978	-2%
Loans	17,211	17,119	17,237	1%

The corporates loans proved a good resilience in all segments in a very competitive market.

Concerning the corporate customers' deposits, these have slightly decreased, especially due to large entities segment, the resources collected from them being more volatile and depending on the interest rate.

Evolution of the loan portfolio, according to the currency of issue, in the period 2009 - 2011 is as follows:

					millior	RON
	31.12.2009	%	31.12.2010	%	31.12.2011	%
GROSS LOANS	33,249	100	33,164	100	33,520	100
Loans in local currency	15,203	45.7	14,691	44.3	14,833	44.3
Loans in foreign currency	18,046	54.3	18,472	55.7	18,687	55.7

The Bank is considering further development of the range of products offered taking into account its customers' needs.

The main components of net banking income had the following evolution:

	31.12.2009	31.12.2010	31.12.2011	RON millions 2011/2010
Net banking income, out of wich	3,416	3,539	3,227	-9%
- net interest income - net commissions	1,609 1,297	1,862 1,261	1,795 1,248	-4% -1%

Bank revenues are not dependent on a single customer or group of customers, consequently there is no risk that losing a client will significantly affect income levels.



5. COMMERCIAL ACTIVITY (continued)

Further, BRD is the second bank in Romania, in terms of banking assets, holding the following market shares at 31 December 2010 and December 31, 2011:

	31.12.2010	31.12.2011
	(%)	(%)
Total assets	13.9	13.6
Loans to corporate customers	14.2	13.1
Deposits from corporate customers	17.8	16.7
Loans to individual customers	15.7	15.7
Deposits from individual customers	14.1	13.5



6. FINANCIAL POSITION ANALYSIS

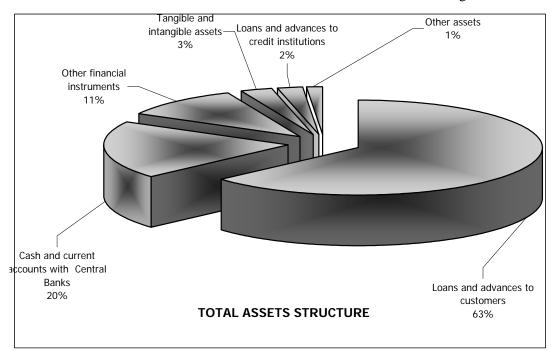
In accordance with NBR Order no 13/2008, amended and supplemented, the Bank applies Accounting Regulations according with European Directives, applicable to credit institutions, presentation of balance sheet items being according to these regulations.

Financial position – assets

The total assets increased by 1% as at Decemeber 31^{st} , 2011 compared to prior year, and by 3.5% compared with Decemeber 31^{st} , 2009. The main elements evolution was as follows:

Assets (RON millions)	2009	2010	2011	11/10
Loans and advances to customers	30,745	29,755	30,447	2%
Cash and current accounts with Central Bank	9,846	10,038	9,402	-6%
Other financial instruments	2,276	4,052	5,073	25%
Tangible and intangible assets	1,401	1,393	1,391	0%
Loans and advances to credit institutions	1,600	1,693	995	-41%
Other assets	526	563	719	28%
Total assets	46,394	47,494	48,028	1%

In terms of assets structure at the end of 2011, the situation is the following:





Receivables from customers

The net loans amounting to RON 30 447 millions represents 63% of the total operations reflected in the balance sheet.

Cash in hand, current accounts with the Central Bank and loans and advances to credit institutions

The Banks liquid assets, including cash in hand and current account with the Central Bank recorded a decrease of 6% compared to December 31st, 2010, and continue to represent around 20% of the total finacial position. The most important weight of this balance sheet item is held by the minimum compulsory reserve with the National Bank of Romania.

Securities and financial assets

The significative increase of these elements is determined by the climb in treasury bills portfolio, classified as available for sale by 18%, their balance being of 4,568 RON millions as at December 31st, 2011, compared to 3,861 RON millions by the end of prior year. Moreover, the BRD portfolio also included trading intruments amounting to 213 RON millions.

Tangible and intangible assets

The net fixed assets amounted as at December 31st, 2011 to RON 1,391 millions, out of which the most important share is represented by land and buildings (72%). Most of the buildings are recently constructed or modernized and are situated all over the country, in most of the cities

Capital investments during 2011

Fixed assets aquisitions made in 2011 were of around 137 million RON, the main component being represented by the investments in IT systems.

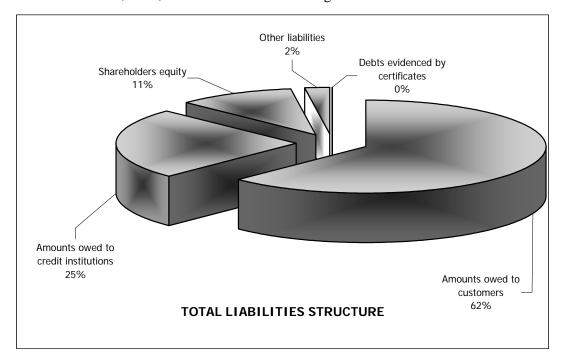


Financial position - liabilities

The comparative statement of liabilities, for the financial years 2009 – 2011 is as follows:

Liabilities and shareholders equity (RON millions)	2009	2010	2011	11/10
Amounts owed to customers	29,271	29,625	30,078	2%
Amounts owed to credit institutions	10,813	11,276	11,832	5%
Shareholders equity	4,454	4,761	5,107	7%
Other liabilities	1,121	1,097	1,011	-8%
Debts evidenced by certificates	735	735	-	-100%
Total liabilities and shareholders equity	46,394	47,494	48,028	1%

On December 31st, 2011, liabilities had the following structure:



Amounts owed to customers

These operations represent 63% of total liabilities; a 21% increase has been registered as compared to the previous year, mainly due to collecting term deposits from individual customers. On December 31st, 2011, the value of the operations was RON 30,078 millions.

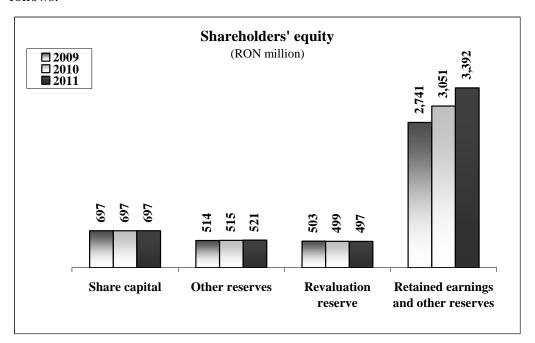


Amounts owed to credit institutions

Debts to credit institutions represent 25% of total liabilities, and consist of sight receivables from correspondent accounts, bank deposits, due amounts coming from operations with cards, term receivables from deposits and financial borrowings from other banks, that, otherwise, are the most important.

Shareholders' equity amounts to RON 5,107 million, registering a 7% increase as compared to 2010, especially due to retaining 75% of year 2010 profit.

The evolution of the shareholders equity elements for the period 2009-2011 looks as follows:



Liquidity

The Bank has maintained a balanced structure of resources and investments, even considering that the Romanian market does not yet offer opportunities for medium and long term financing.

The loans/deposits ratio was as at December 31, 2011 at a constant level compared to prior year, namely 111%.



Assessment of research and development

The only development activities of the Bank are those related to software.

Financial results

The net result of the 2011 financial year is RON 465 million.

The comparative position of the bank results for the period 2009-2011 is presented below:

				RON millions
	31.12.2009	31.12.2010	31.12.2011	2011/2010
Net banking income,	3,416	3,539	3,227	-9%
out of wich				
- net interest income	1,609	1,862	1,795	-4%
- net commissions	1,297	1,261	1,248	-1%
Operating expenses	-1,456	-1,374	-1,377	0%
Operating profit	1,960	2,164	1,850	-15%
Net cost of risk	-1,018	-1,554	-1,289	-18%
Gross profit	941	610	561	-8%
Net profit	779	501	465	-7%

The evolution of the net banking income has been influenced, on one hand, by the decrease in interbank interest rates, which directly affected the net interest margin (-9%) and, on the other hand, by a good resilience of commissions, net commissions income being quite stable.

The operational expenses have been maintained at prior year's level due to limited increase in personnel expenses and decrease in othe operational expenses, following the implementation of an optimization program.

The cost/income ratio had a level of 43%, significantly lower than the banking system average.

The net cost of risk remained high, even if its level decreased compared to 2010, an improvement being noticed on individual clients' segment, while the SMEs continued to be affected by the difficult macroenomic environment. In this context the non-performing loans ratio has continued to be lower than the banking system average ratio.



7. HUMAN RESOURCES

The number of employees of the Bank, as at December 31, 2011 was of 8,245. Given the nature of the activity of credit institutions, the qualification of bank employees is high, 88% with higher education.

Within the Bank there was only one trade union organization, founded in March 2003 which brings together 4,342 members, representing about 50% of staff.

The work relations are regulated by the Collective Labour Contract. The negotiations on the Collective Labour Contract for 2011 took place during the period November 2010 – February 2011, between representatives of both employers and labour union. The Collective Labour Contract was registered with the Labour and Social Protection Office of Bucharest on February 16th, 2010 and it became effective starting with the same date.

During 2011, there were more than 400 new employees and almost 95% of the personnel followed minimum one training.

Under the umbrella of the strategic program Ambitions 2015, during 2011, within the Human Resources Department, a series of activities and projects were developed targeting the development of human capital, promoting a new leadership model and optimisation of the working model.

Thus, the 2011 strategic directions concerning the human resources have looked upon career management, high potential employees, professional training especially management training, improvement in organisational culture, performance evaluation system, and also acrivities optimisation.

Among the major projects developed in 2011 one can mention the second edition of the Employees Satisfaction Barometer, presentations and local action plans following the results of the Organizational Diagnosis study, identification of high potential employees and building their development road map, the carry-over of the management academy and annual evalution meetings, starting the implementation of a new evaluation application, but also supporting the internal reorganisation processes, for example the set-up of the new Regional Customer Services Centres.

The personnel internal mobility has remained at a significant level (12%), thus reflecting the adaptability of the structure to the present macroeconomic context.

In the same time, the number of promotions has remained constant compared to 2010, representing 7% of the total personnel.

Concerning the employees' *training*, at BRD level, the training programs set up in the career maps have continued in 2011, bu also new training projects meant to sustain the business were put in place (eg the "Commercial School" – training programs for the selling force designed to improve the quality of the services rendered to the customers). Moreover, during the Management Academy program, about 900 managers have been trained, most of the training modules being developed in 2011. The average number of training days per employees reached 5 days.

In 2011, the human resources policy concerning the salary package has remained the same. The BRD Group has continued to reward performance, both at group level and at individual level, adapted to the current macroeconomic context.



8. CORPORATE GOVERNANCE

The corporate governance of BRD – Group Societe Generale ("BRD" or "the Bank") represents the set of principles underlying the framework through which the Bank is managed and controlled.

ADMINISTRATION AND MANAGEMENT OF THE BANK

BRD-Groupe Société Générale has adopted the unitary system of administration in full harmony with the principles of good corporate governance, transparency of relevant corporate information, protection of the shareholders and of other categories of concerned persons (stakeholders), as well as of an efficient operation on the banking market.

BOARD OF DIRECTORS

The Board of Directors is made up of 11 members, elected by the General Assembly of the Shareholders for a 4-year term of office.

The structure of the Board of Directors ensures a balance between the executive and the non-executive members, so that no person or limited group of persons can dominate, in general, the decision-making process of the Board of Directors. It includes three executive and eight non-executive members, among which one independent non-executive member.

In 2011 the mandates of the following Board members have been renewed for a period of 4 years: Petre Bunescu; Sorin – Mihai Popa, Didier Alix, Jean Louis Mattei, Bogdan Baltazar, Dumitru Popescu, Ioan Cuzman and Sorin Marian Coclitu

Mr Bernardo SANCHEZ INCERA took over the vacant position of member of the Board of Directors of BRD, following Mrs Anne FOSSEMALLE giving up her term of office.

Mrs. Anne Marion BOUCHACOURT has been nominated as member of the Board, following the vacancy brought by the expiration of Mr. Aurelian DOCHIA mandate.



Members of the Board of Directors (as at 31.12.2011)

Guy Marie Charles POUPET

Chairman - CEO

Member of the Management Committee

Born on January 5, 1952

Residence: Bucharest, 1st district

With an experience of over 35 years within the Societe Generale Group, he first started in 1975 as inspector, then, in 1983, took over the management of the group Le Havre – Societe Generale France, as deputy manager. In 1987, he became the Deputy CEO of Banco Supervielle Societe Generale in Argentina and, in 1992, he took over the position of CEO of Societe Generale de Banques in Senegal. In 1995 he was appointed IT Project Manager within the International Division of Societe Generale, and in 1998 he took over the position of Head of Securities and Stock Market - Societe Generale Nantes. He resumed his international career within the Group in 2002, by taking over the position of Vice-Chairman and Deputy - CEO of Komerçni Banka in the Czech Republic and, as of 2004, the position of Vice-Chairman and CEO of NSGB (National Societe Generale Bank) in Cairo – Egypt.

He graduated from the Political Studies Institute in Paris. He has a Bachelor Degree in Public Law and a Degree from the University Centre for European Communities Studies, delivered by the Paris University.

Since January 1st, 2010, he has been Chairman and CEO of BRD.

He also holds the following positions: Chairman of the Board of Directors of BRD Finance IFN SA, Member of the Board of Directors of ALD Automotive SRL, Chairman of the Council of Mobiasbanca - Groupe Societe Generale S.A and Member of the Board of Directors of Societe Generale European Business Services SA, BRD Societate de administrare a Fondurilor de Pensii Private S.A. and BRD Asigurari de Viata S.A.

Sorin - Mihai POPA

Member of the Board of Directors

Delegate CEO

Born on September 5, 1964

Residence: Bucharest, 1st district

Other positions held: member of the Board of Directors of BRD Sogelease IFN, After his internship in the commercial and accounting field, he works as inspector with the Pitesti Financial Administration, between 1990 and 1993. He becomes an employee of Societe Generale – Bucharest Branch in 1993, where he successively fills in the positions of Corporate Controller and of Executive Officer of the branch between 1996 and 1999.



He is then appointed Head of the Network Department within BRD-Groupe Société Générale, until 2003 when he takes over the position of Deputy CEO and becomes member of the Board of Directors of BRD. As of 2002, he manages directly the process of restructuring, reorganisation and modernisation of the network, and as of 2004 he coordinates the process of development of BRD and of densification of its agency network.

On April 14, 2011, he is re-elected director of BRD for a 4-year term of office, starting April 18, 2011.

Staring September 16, 2011 he is Delegate CEO.

He graduated from the Finance – Accounting Faculty – Economic Studies Academy in Bucharest and he holds an International Management Degree, delivered by the Business Management Institute within Ecole Supérieure de Gestion – Toulouse, France.

In 2005, the magazine "Saptamâna Financiara" awards him the "Banker of the Year" trophy.

In 2008, he receives the "Mr RON" award from "Saptamâna Financiara", for "The Most Spectacular Development" regarding the development of the agency network of BRD in 2007.

Petre BUNESCU

Member of the Board of Directors

Deputy CEO

Born on November 15, 1952

Residence: Bucharest, 3rd District

In 1975, he becomes an employee of the Investment Bank, and in 1990 he is appointed as Deputy CEO of the Bucharest Branch. Once the Romanian Bank for Development is set up, on December 1st, 1990, he takes over the position of Vice-Chairman and member of the Board of Directors and of the Management Board of the bank until July 1999. Between November 1997 and May 1998, he holds the position of Interim Chairman of the Romanian Bank for Development. Since August 1999, he has been Deputy CEO and member of the Board of Directors of BRD - Groupe Societe Generale.

On April 14, 2011, he is re-elected director of BRD for a 4-year term of office, starting April 18, 2011.

He is the Vice-Chairman of the Romanian Banking Association and member of the Board of Directors of Transfond SA. In the period 1997-2006, he was a permanent member of the teaching staff of the Romanian Banking Institute and of the Financial and Banking Studies Institute, and in 2007 he became an associated member of the teaching staff of the Romanian-American University in Bucharest.

He graduated from the Economic Studies Academy in 1975. In 2003, he got his PhD in Economics.



Didier Charles Maurice ALIX

Non-executive member of the Board of Directors

Born on August 16, 1946

Residence: Paris, France

He joined SOCIÉTÉ GÉNÉRALE in 1971.

Between 1972 and 1979, he was an inspector with the General Inspection and became the head of the Central Risk Control structure. In 1984, he was appointed Manager of the Levallois Group, then, in 1987, of the Paris Opera Group.

Between 1991 and 1993, he was assigned at the Specialised Financing Division, seconded at Franfinance, the consumer financing subsidiary, as CEO. In 1993, he was appointed Deputy Manager of the French Network, and Manager in 1995.

In 1998, he was appointed Deputy CEO in charge of private and corporate clients. Between 2006 and 2009, Didier ALIX was appointed Deputy CEO of the Societe Generale Group.

On April 14, 2011, he is re-elected director of BRD for a 4-year term of office, starting April 18, 2011.

He graduated from the Political Studies Institute in Paris and has a degree in Economic Sciences.

Jean-Louis MATTEI

Non-executive member of the Board of Directors

Chairman of the Audit Committee

Chairman of the Remuneration Committee

Born on September 8, 1947

Residence: Paris, France

In 1973, he joined the Societe Generale Group and, in time, filled in the following positions: Controller with the Agencies' Division in Provence area, Training Manager – HR Division, Officer in charge of the Cost Laboratory (study of costs and profitability) within the Technical Management Division, Officer in charge with Management Control within the Organisation and Informatics Department within the Management Technique Division, Officer for the Africa Overseas Area.

Since 1998, he has been the Head of BHFM – the structure that coordinates the activity of the commercial banks - subsidiaries of Societe Generale in Central and Eastern Europe, the Mediterranean area, Africa and the French Overseas territories.

He has a degree in law and public services, and a diploma from the Centre of Higher Education in Banking.

On April 14, 2011, he is re-elected director of BRD for a 4-year term of office, starting April 18, 2011.



Anne Marion BOUCHACOURT

Non-executive member of the Board of Directors of BRD

Memeber of Remuneration Committee

Born in 1958

Residence: Paris, France

In 1981 she was appointed as councellor at PricewaterhouseCoopers, and she became in 1990 Financial Services Director within this entity.

In 1999 she was appointed Vice-President for Gemini Consulting.

Between 2002 and 2004 she was Vice-President for Solving International and the person in charge with banking practice.

In 2004 she was appointed as Human Resources manager in Société Générale Corporate & Investment Banking (SG CIB), and since 2006 she has been the Head of Human Resources for Group Societe Generale.

On April 14, 2011 she has been appointed as a Member of the Board of Directors of BRD.

She graduated from Ecole Superieure de Commerce Paris, has a licence in accounting expertise and a Diploma in financial management for capital markets issued by Dauphine University.

Bernardo Sanchez INCERA

Non-executive member of the Board of Directors of BRD

Born on March 9, 1960

Residence: Paris, France

Between 1984 and 1992, he was a customer consultant and deputy manager of the corporate branch La Defense of the Credit Lyonnais bank. Until 1994, he held the position of manager and chairman of the Credit Lyonnais subsidiary in Belgium. Between 1994 and 1996, he was Deputy Manager of the JOVER bank.

From 1996 until 2009, he held several managerial positions, such as Chairman of Zara France, International Operational Director of Inditex Group, Chairman of LVMH Mode et Maroquinerie Europe and LVMH Fashion Group France, General Director of Viavarte Group, Executive General director of Monoprix France.

In 2009 he joined Societe Generale as Delegated CEO in charge of the International Retail Banking Division (BHFM) and of the Specialised Financial Services activity.

He graduated the Institute of Political Studies in Paris and has a Master in Business Administration INSEAD

He is a Member of the Board of Directors of BRD starting April 14, 2011.



Bogdan BALTAZAR

Non-executive member of the Board of Directors of BRD

Born on September 22, 1939

Residence: Bucharest, 2nd district

Between 1971 and 1981 he worked at the Ministry of Foreign Affairs as 1st Diplomatic Secretary and then as Manager of the Africa Division. He went back to the Ministry of Foreign Affairs in 1990, as General Manager of the Northern and Southern America Divisions. Between 1990 and 1991, he was a spokesman for the Government, and then, until 1996, a Senior Banking Adviser, coordinator of the group for Romania in the EBRD Headquarters - London. From 1997 until 1998, he was Vice-president of the State Property Fund (FPS).

Between 1998 and 2004, he was Chairman of the Board of Directors of the Romanian Bank for Development, after privatization called BRD-Groupe Societe Generale.

On April 18, 2007, he was re-elected director of BRD for a 4-year term of office.

He is known as publicist and analyst, and he participates with studies, analyses and communications regarding the banking restructuration / privatisation in numerous financial and banking forums: Crans Montana, Frankfurt, Atena, Salonika, Sofia, Viena, London, Bucharest, as well as "Invest – România" in London, Toronto, Istanbul, Viena, etc.

He graduated from the Polytechnics University in Bucharest and he ahs a PhD in Economy from the City University of New York.

Dumitru POPESCU

Non-executive member of the Board of Directors

Born on March 15, 1953

Residence: Bucharest, 2nd district

He has got 30 years of experience in the banking, financial, academic, administrative fields, both in operation and management, at the macro and microeconomic levels, and he filled in the following positions: Deputy Secretary of State in the Ministry of Economy and Finance – Economic Strategy and Orientation Department, National Coordinator of Technical and Economic Assistance for Romania, State Advisor of the Deputy Prime Minister, Secretary of State – Chairman of the Romanian Agency for Restructuring, Vice-Chairman of TEC MIACO, a Romanian-American Enterprise Fund, Project Manager within PSAL II – a World Bank Program for Romania, Senior Consultant for the Chairman of APAPS within the programme "High Technical Assistance for Evaluating the Effects of Privatization in Romania", Senior Consultant for the United States Agency for International Development within a project regarding a complex analysis of the agricultural system in Romania.

He has 27 years of experience in the university field, now a professor at the Academy of Economic Studies in Bucharest in the fields of economic and financial analysis of companies. He is also the author of 14 books and 45 articles of financial analysis.



On April 14, 2011, he is re-elected director of BRD for a 4-year term of office, starting April 18, 2011.

Sorin Marian COCLITU

Independent member of the Board of Directors

Member of the Audit Committee

Member of the Remuneration Committee

Born on July 16, 1948

Residence: Bucharest, 6th district

Positions held in other companies: Chairman – CEO of Fondul Român de Garantare a Creditelor pentru Intreprinzatorii Privati, General Secretary of the SIF Muntenia Shareholders' Representative Council.

Sorin Marian Coclitu is an economist and, over the years, filled in the following positions: economist with SC Grivita Rosie, main inspector within the State Planning Committee – Synthesis Division, expert with the Ministry of National Economy – Secretariat for Privatization, consultant with the Strategy and Reform Council – Government of Romania, Sub-Secretary of State - Ministry of Economy and Finance, and Advisor of the President and General Manager of the Coordination, Strategy and Control Department with the National Privatization Agency.

He graduated the Economic Computation and Economic Cybernetics Faculty within the Economic Studies Academy in Bucharest.

On April 14, 2011, he is re-elected director of BRD for a 4-year term of office, starting April 18, 2011 and, at the same time, the General Assembly appointed him as an independent director of BRD.

Ioan CUZMAN

Non-executive member of the Board of Directors

Born on October 3, 1944

Residence: Arad, Arad County

As of 1981, he filled in the positions of: economist with the Enterprise Electrobanat Timisoara, Financial Office Manager with the Machine-Tools Factory in Arad, Deputy Commercial Manager with the Confections Factory in Arad, Sub-prefect of Arad County, University Lecturer at the West University in Timisoara, Chairman – CEO at Fondul Proprietatii Private no. 1 Banat-Crisana.

On April 14, 2011, he is re-elected director of BRD for a 4-year term of office, starting April 18, 2011.



He graduated the Faculty of Economic Sciences; section "Economics of industry, constructions and commerce" within the West University in Timisoara.

He has a PhD in Economics and is an assosciate professor.

BRD shares held by the members of the Board of Directors as at December 31st, 2011

Name:	Number of shares
Petre BUNESCU	325,000
Ioan CUZMAN	3,500
TOTAL	328,500

Attributions and responsibilities of the Board of Directors

The main attributions of the Board of Directors, including those that cannot be delegated to members of the executive management, are set by law and by the Articles of Incorporation. In cases permitted by law, the General Assembly of Shareholders can delegate to the Board of Directors other attributions, as well.

The Board of Directors sets the main business and development directions of the bank and supervises the activity of the bank and of the executive management structure, and also has the ultimate responsibility for the operations and the financial strength of the bank. The Board of Directors decides on the accounting and financial control system and approves the financial planning.

The Board of Directors approves the general strategy of development of the bank, of identification of significant risks and of management of such risks, and makes sure that the activity of the executive management structure complies with the approved strategy and policies.

The Board of Directors approves the organisational structure of the bank, risk management policy, general remuneration policy regarding the employees, as well as the directors and officers of the bank.

The members of BRD's Board of Directors meet the eligibility conditions and criteria required for an efficient administration of BRD, meaning they:

- Have a good reputation and carry out their business in compliance with the rules of prudent and healthy banking practices;
- O Have the professional experience that implies theoretical and practical knowledge adequate to the nature, extent and complexity of the banking business and of the entrusted responsibilities, as well as experience in a management position, acquired in an entity comparable, in terms of size and activity, to the bank;
- o Ensure the conditions of the collective competence of the Board for an efficient and highly performing administration of the bank's activity.

To designate an independent director, the Board of Directors and the General Assembly of the Shareholders take into account the compliance with the independence criteria stipulated by the Companies' Act no. 31/1990.



Meetings of the Board of Directors

The Board of Directors meets any time it is necessary, but at least once every 3 months.

The notices of meeting of the Board of Directors specify the place, date and draft of the agenda of the respective meeting, and no decision can be made regarding unexpected issues, except for emergency cases and provided they are ratified by the absent members at the next meeting.

Minutes are drafted for each meeting and include the names of the participants, the order of the deliberations, the decisions made, the number of votes cast and the separate opinions.

Activity of the Board of Directors in 2011.

In 2011, 10 meetings of the Board of Directors took place, and the decisions of the Board were made with the unanimity of the votes.

On the Board of Directors agenda the following subjects were included: the General Development Strategy of the Bank in 2011, identification and management of significant risks, Liquidity strategy, BRD Remunaration policy, Reports on annual inventory, Reports regarding the internal control framework, Reports regarding Bank/Group results, Memos regarding changes in Bank Management, Modifications in internal regulations etc.

During its meetings the Board of Directors was regularly informed on the economic, monetary and financial environment, on the evolution of the regulations in force, on significant risks, on the the activity of Audit Committee and Risk Management Committee, as well as on the main events that took place within BRD.

Remuneration of the members of the Board of Directors

For 2011, the Ordinary General Assembly of Shareholders approved a remuneration for the non-executive members of the Board of Directors amounting to EUR 1,500 / month (gross amount, in lei equivalent), as well as a general limit for the directors' and executive officers' additional remunerations for 2011, amounting to RON 8 million, gross amount.

COMMITTEES SET UP IN SUPPORT OF THE BOARD OF DIRECTORS

In order to develop and maintain good practices of business administration, the Board of Directors set up three committees that assist it in performing its attributions, and for which organisation and operation rules are set and defined in the internal regulations.



Audit Committee

The Audit Committee is made up of 3 non-executive directors, one of which is independent, elected by the Board of Directors from among its members: Jean-Louis MATTEI (Chairman), Dumitru POPESCU (Member), and Sorin Marian COCLITU (Independent Member).

The members of the Audit Committee have the experience required for their specific attributions within the Committee.

The Audit Committee meets at least once a half-year.

The Audit Committee assists the Board of Directors in performing its responsibilities in terms of internal control and financial audit. To this effect, the Audit Committee makes recommendations to the Board of Directors regarding the strategy and policy of the credit institution in the field of internal control and financial audit.

In 2011, 2 meetings of the Audit Committee took place, where it was analysed the internal control activity of the bank.

After each meeting, minutes were drafted, specifying the aspects that required improvements, as well as recommendations for their application.

Remuneration Committee

It is a committee set up to support the Board of Directors, in order to elaborate and supervise the implementation of the remuneration policy of the Group.

The Committee is made up of 3 non-executive directors, one of which is independent, elected by the Board of Directors from among its members: Jean-Louis MATTEI (Chairman), Anne Marion BOUCHACOURT (Member), and Sorin Marian COCLITU (Indipendent Member).

It meets annually or any time necessary.

In order to perform the attributions entrusted, the Remuneration Committee presents to the Board of Directors, for approval, the proposed policy of remuneration within BRD, the proposals of remuneration of the directors and officers; it supervises the application of the principles of the Group staff remuneration policy and informs the Board of Directors in this respect.

Risk Management Committee

Chaired by the CEO, the Risk Management Committee meets on a quarterly basis or more often, if necessary. Its objective is the management of significant risks, risks with high impact on the assets and/or image of the bank (credit risk, market risk, liquidity risk, operational risk, and reputational risk), as well as the risks associated to the outsourced activities.



The committee is made up of the members of the Management Board and the officers in charge of the internal structures, with an important role in risk management.

In 2011, 4 meetings of the Risk Management Committee took place.

EXECUTIVE MANAGEMENT

The operational management and the coordination of the daily activity of the bank is delegated by the Board of Directors to the executive officers.

The executive officers of the bank are elected by the Board of Directors, among directors or from outside the Board, and together they represent the Management Board.

The Management Board is made up of the CEO, Delegate CEO and the Deputy CEOs. The Management Board is run by the CEO who is also the Chairman of the Board of Directors.

Members of the Management Board (as at December 31st, 2011)

Guy Marie Charles POUPET

Chairman - CEO

He has direct authority over all the structures and activities in the Bank and, as at December 31, 2011, the following structures were directly subordinated to him: General Secretariat, Human Resources, and internal control related structures.

Sorin Mihai POPA

Member of the Board of Directors

Delegate CEO

In the President - CEO absence he has the authority over all the Group structures.

As at December 31, 2011, the following structures were directly subordinated to him: Private Banking, and Network Development and Studies.

Petre BUNESCU

Member of the Board of Directors

Deputy CEO

As at December 31, 2011, he was coordinating the following structures: Finance, Banking Operations, Legal and Financial Markets Back Office.



Alexandru-Claudiu CERCEL-DUCA

Deputy CEO – Coordinating: Financial markets structure

Member of the the Management Board

Born on February 17, 1968.

Residence: Bucharest, 1st district.

He coordinates the activity of the Financial Market Structure, made up of the following departments: Financial Markets, Services for financial investments and Management of Assets.

Between 1992 and 1993, he was a sales manager in the field of communications products. He has worked within BRD since 1993, and filled in the positions of Treasury Officer, FX technical analyst, FX trader, Treasury Deputy Manager, Market Operations Manager and Executive Officer of Financial Markets.

He graduated the Economic Studies Academy - Cybernetics Faculty, in 1992, as well as various management and leadership training courses organised both by Societe Generale and other banking institutions: Nomura Bank (London), Bank of America (San Francisco), or the Montreal University and London Business School. He graduated from the Executive Master of Business Administration (EMBA) - ASEBUSS BUCHAREST / UNIVERSITY OF WASHINGTON, USA.

Jean-Luc Bernard Raymond GRASSET

Deputy CEO – Coordinating: the Resources structure

Member of the the Management Board

Born on September 11, 1954

Residence: Bucharest, 1st district

He graduated from the University of Aix-en-Provenceof in 1977, having a licence in Economic and Social Management. In 1979 he obtained DESS (Diploma in Specialised Higher Education) in Finance, specialty Econometrics.

In 1980, he joined Societe Generale within the Group Nantes sur Loire. Between 1981 and 1989 he had several responsabilities within the Organisation Department in Paris, regarding marketing, coordination and projects implementation, among which the most important was the change in the banks' core-banking system and banks' reorganization.

In 1991, Jean-Luc started a series of missions within Societe Generale structures from abroad, as Development and Audit Manager (Ivory Coast), CEO (South Africa), Ibank Implementation Manager (BRD).

Between 2003 and 2005 he returned to Paris, within BHFM, as Supervisor for a group of SG African subsiaries.

Starting 2005 till 2010 he took over the job of Resources Manager at NSGB Egipt, where he coordinated 3 major organization projects.



As at December 31, 2011, he was coordonating the following structures: IT Studies and Development, IT Infrastructure and Production, Projects and Organisation, Buildings Administration, Logistics and Security.

Gabriela Stefania GAVRILESCU

Deputy CEO – Coordinating: Corporate Banking Structure (Large Corporate Customers)

Member of the the Management Board

Born on December 12, 1956

Residence: Bucharest, 2nd district.

She graduated form Bucharest Economic Studies Academy – International Economic Relations Department in 1980.

Starting 1991, she enreached her professional expertise through several trainings in Societe Generale and other external structures such as World Bank, DC Gardner or London Business School.

Between 1987 and 1993 she has several positions at the National Bank of Romania, BCR and Banca Comerciala Ion Tiriac.

She has joined Societe Generale in 1993 in the Bucharest Branch of Societe Generale as Commercial Director.

In 2000 she was named as Executive Delegate Director for Large Corporate Clients, where she was coordinating a team of 60 people involved in various activities such as management and development of clients' portfolio and business, commercial policy and large clients strategy, structured lending, European funds and International Financing Institutions.

In October 2009, she became Executive Director of Large Corporate Customers Department, and starting beginning 2011 she has been appointed Member of the BRD Management Board.

She directly coordinates Corporate Banking structure.

Gheorghe MARINEL

Deputy CEO: – **Coordinating: Commercial/ Marketing/ Network structure** (as at December 31, 2011 this position was under NBR validation)

Member of the Management Board (subsequent to NBR validation)

Born on March 13, 1965

Residence: Voluntari, Ilfov County



He graduated "Summa cum Laudae" from the Bucharest Economic Studies Academy – Finance and Accounting in 1991.

In 1992 he obtained a diploma Master of Business Administration (in Management) from Ecole Superieure de Gestion - Toulouse, France, and in 1999 a diploma of Executive MBA – ASSEUSS, University of Washington, USA.

He followed several management and leadership trainings.

He has an experience of more than 20 years in the banking field, occupying several positions in credit institutions such as: Banca Comerciala Romana (1991-1993), Societe Generale – Bucuresti (1993-1995) and ABN AMRO BANK Romania (1995-2001).

He has joined BRD- Groupe Societe General in 2001, occupying the following positions: project Manager – Network Reorganisation and Restructuring Project, Network Management Director and General Secretary.

Starting October 2011 he has been appointed as Deputy CEO Commercial/ Marketing/ Network.

He coordinates directly the following structures: Strategy and Marketing, Commercial Network, General Management of the Network.

BRD shares held by the members of the Management Board as at December 31st, 2011

Name	Number of shares	
Petre BUNESCU	325 000	
Claudiu CERCEL - DUCA	1,030	
TOTAL	326 030	

Attributions and responsibilities

Each executive officer is vested with all the powers to act on behalf of the Bank and to represent it in the relationships with third parties, in any circumstances related to the activities they coordinate, in compliance with the legal provisions and the Articles of Incorporation.

Within the limit of the powers and responsibilities set for the Board of Directors, the executive officers act jointly, organised in the Management Board, for a series of activities / operations specific to the activity of the bank, detailed in the Articles of Incorporation and in the Internal Regulations of the bank.



Changes in the structure of the Management Board in 2011

On September 15th, 2011 the Board of Directors decided to nominate Mr Sorin – Mihai POPA as Delegate CEO and to nominate Mr. Gheorghe MARINEL as Deputy CEO (under the condition of the National Bank of Romania approval).

On February 15th, 2012 Mr. Gheorghe MARINEL received the approval from the National Bank of Romania.

Meetings of the Management Board

The meetings of the Management Board are held at least once every two weeks, or any time the activity of the bank requires it.

The decisions of the Management Board are made with the absolute majority of the votes cast by its members. Voting cannot be delegated within the meetings of the Management Board.

The minutes of the meeting are signed by the officers who attended the meeting immediately after their drafting.

The Management Board provided the Board of Directors regularly and comprehensive detailed information about all the important aspects of the bank's activity, including risk management, potential risk assessment and compliance matters, measures taken and recommended, irregularities found while performing its attributions. Any major event is communicated at once to the Board of Directors.

RIGHTS OF THE SHAREHOLDERS

BRD respects the rights of its shareholders and ensures equal treatment for all of them.

Voting right

The bank's shares are indivisible and confer equal rights to their holders, each share entitling to one vote in the General Assembly of Shareholders.

General Assemblys are called by the Board of Directors.

General Assemblys are ordinary and extraordinary. The Ordinary General Assembly of the Shareholders meets at least once a year, within no more than 5 months as of the end of the financial year, and the Extraordinary General Assembly of Shareholders meets whenever necessary. In 2010, there was an Ordinary General Assembly of Shareholders and an Extraordinary General Assembly of the Shareholders, on April 14th, 2011.

The notice of meeting is sent at least 30 days before the date set, in compliance with the legal provisions regarding the publicity and notification of the National Securities Commission ("CNVM") and of the Bucharest Stock Exchange ("BVB").



In order to ensure equal treatment and full and equitable exercise of the shareholders' rights, the bank makes available to them all the information related to the General Assembly of Shareholders and to the adopted decisions, both by mass communication means and in the special section on its own Internet page (www.brd.ro).

The shareholders can participate in the works of the General Assemblys personally, through a representative or they can vote by correspondence. Forms of power of attorney and vote by correspondence are made available to the shareholders in the special section on the bank's own Internet page.

The procedures regarding the works of the General Assembly of the Shareholders are submitted to the shareholders' approval, in order to ensure an orderly and efficient development of such works.

Within the General Assemblys of the Shareholders, dialogue between the shareholders and the members of the Board of Directors and/or executive management is allowed and encouraged. Each shareholder can ask the directors questions regarding the activity of the bank.

Right to dividends

Each share of the bank, held by a shareholder at the registration date (set according to the specific regulations and approved by the General Assembly of Shareholders) entitles the shareholder to dividends for the prior financial year, in the quantum and conditions established by the General Assembly of Shareholders.

In 2011, the General Assembly approved the distribution of a gross dividend of RON 0.17957 lei/share and established the dividend distribution procedure.

Right to information

BRD makes sure its shareholders have access to relevant information, so that they may exercise all their rights in an equitable manner. The communication strategy of the bank relies on the following principles:

- a. Equal access to information for all shareholders and immediate availability of relevant information:
- b. Meeting deadlines for the publication of the results;
- c. Transparency and coherence of the provided information.

BRD set up and maintains an adequate structure for its relation with the investors, in general, and with its own shareholders, in particular. The staff of this structure has the necessary knowledge to carry out this activity and periodically attend professional training courses aimed at the development of their professional skills specific to this activity.



Shareholders / investors may send their requests to the bank through e-mail or over the telephone, at the contact data displayed on the institutional site. Also, all the shareholders receive an annual individual letter of information regarding their shares and the dividends due to them for the ended financial year.

The relevant information is published on the bank's Internet page, both in Romanian and in English.

For the information of shareholders and investors, the bank sets at the beginning of the year a financial reporting calendar, which it sends to the Bucharest Stock Exchange and to the National Securities Commission. Financial reporting is made according to the accounting regulations imposed through the NBR Order no. 13/2008 for the approval of the Accounting Regulations compliant with the European Directives, applicable to credit institutions, non-banking financial institutions and to the Bank Deposit Guarantee Fund (on a quarterly basis), as well as to the highest financial reporting standards – the International Financial Reporting Standards (IFRS) (on an annual basis) – and in compliance with the regulations specific to the capital market.

In order to communicate on its financial results, BRD organises meetings with financial analysts, investment consultants, brokers and investors. These meetings during which the annual results of the bank are presented are an opportunity for Bank management and the financial market analysts to exchange opinions. The same policy of transparency has been adopted regarding the communication with the rating agencies and with the capital market institutions.

Financial calendar for the year 2012 is the following:

Presentation of preliminary results as at December 31,	February 14, 2012
2011 during the meeting with analists	
Annual General Assembly of Shareholders	April 26, 2012
Presentation of annual results for 2011	April 26, 2012
Presentation of quarterly results Q1	April 30, 2012
Presentation of quarterly results Q2	July 30, 2012
Presentation of quarterly results Q3	November 6, 2012

OTHER CORPORATE GOVERNANCE ELEMENTS

1. Conflicts of interest

In 2011, there were no identified conflicts of interests between the members of the Board of Directors or of Management Board and the interests of the bank.



The main obligations respected by the members of the Board of Directors and of the Management Board, imposed at the bank level in order to prevent and avoid conflicts of interests at such level, are:

- the obligation to act only in the interest of the bank and to make decisions without allowing themselves to be influenced by any own interests that could occur in their activity;
- -the obligation to keep the confidentiality of any fact, data or information which they became aware of while performing their duties, understanding that they do not have the right to use or reveal such information either during or after the end of their activity;
- o the obligation to inform other members of the Board of Directors and the internal auditors of any operation in which they have direct or indirect interests, which are contrary to the interests of the bank, and not to take part in any deliberation regarding such operation.

2. Transactions with affiliated persons

The internal regulations establish a set of rules to be observed by all members of the Board of Directors, members of the executive management and employees of the bank when performing their own transactions, and also in order to avoid any real or apparent (potential) conflict of interest.

The approval of the loans to affiliated private and corporate persons falls within the competence of the Board of Directors.

3. Insider trading

In order to set a preventive and secured action framework for market operations performed by persons who, on account of their position within the bank, have access to privileged information, the bank established and applied a series of professional ethics rules which must be observed by directors, executive officers and other initiated persons, in order to avoid the breach of the legal framework applicable to trading with financial instruments issued by BRD.

In addition, for the purpose of protecting persons who have access to privileged information, trading financial instruments issued by BRD is forbidden before publication of the periodical reports of the Bank. Also, there have been set obligations to report to the Bank the transactions made.

The characteristics of the internal control and of the risk management system in relation to the finanial reporting process are described in chapter 9 - Risk Management.



9. RISK MANAGEMENT

Framework

The Bank approaches risk prudently, in line with its long-term strategy. The risk management policies and activities are designed in line with the practices of Société Générale and focus on identifying and assessing risks as early as possible. The bank implements this approach by means of the risk management function that is independent from the business. The implementation combines centralizing the risk management policies and decentralizing risk control and follow-up.

Risk governance

The Bank's Board of Directors (BoD) sets the strategic risk view, which is then translated into policies by the Executive Committee (EC). A part of the EC's responsibilities are delegated to two main committees, namely the Risk Management Committee (RMC) and the Asset and Liabilities Committee (ALCO).

The Central Risk Control Unit (CRCU) is responsible for monitoring and managing the credit risk, the operational risk and a part of the market risks, while the Financial Department monitors and manages the liquidity risk and the "banking book" interest risk.

Risk Management Function

The Risk Management Committee (RMC) is the most senior structure with attributions, delegated by the MC, in credit, market and operational risk management. The committee is made up of the Chairman CEO, the Deputy CEOs, the head of CRCU and other departments and divisions heads of the bank. RMC follows up periodically the main aspects related to risk management, including:

- o Risks generated by the launch of new activities and products;
- o Credit risk concentration on industries and counter parties;
- o Level of default by customer and portfolio;
- Watch list customers;
- o Cost of risk and its future evolution;
- o Use of derivatives;
- o Exposure to sovereign risk;
- o Losses from operational risks;
- Business continuity planning.

The risk management function is accomplished on two-levels:

- o Transversal risk management extended to the territorial and departmental levels;
- o Risk control made by the Central Risk Control Department (CRCU)

CRCU is directly subordinated to the Chairman - CEO. The credit risk management function is extended to the local level by the network through the risk controllers, who have dual reporting lines to the network line structures and to the head of CRCU.



9. RISK MANAGEMENT (continued)

Assets and Liabilities Management

The Assets and Liabilities Committee (ALCO) manages the Bank's balance sheet. The ALCO members come from the finance, treasury, risk function, as well as from the business areas. Its main objective is the managing of the exposure to foreign exchange, interest banking book liquidity risks and, consequently, the protection of the bank's capital and profitability against such risks.

Credit risk

Credit risk is mainly the risk that a counter party may fail to fulfill its payment obligations towards the Bank and also that a counterparty's or an issuer's credit quality may deteriorate.

The Banks's management of credit risk is well integrated with Societe Generale's risk management processes. Some of the main principles employed in managing credit risk are as follows:

- Review and approval by senior management of new products and activities involving risks;
- Use of well-defined credit-granting criteria by type of customer, including thorough knowledge of the borrower as well as the purpose and structure of the credit, and of the source of repayment; the request of collateral or personal guarantees to mitigate credit risk;
- Well formalized processes for credit approval, including a clear system of delegated approval limits;
- o Ongoing follow-up of exposures, at single or group level, if such may be the case;
- Regularly monitoring and reporting to senior management the quality of the credit portfolios;
- Regular internal independent review of lending activity by the Internal Audit position;
 and
- o Identification and management of non-performing loans and various other workout situations, using objective indicators.

The Bank's primary exposure to credit risk arises through the loan, including leasing and guarantees it issues..



9. RISK MANAGEMENT (continued)

Corporate credit risk

The main features of lending to commercial customers are as follows:

- Consolidation of the exposures to a single obligor: consolidation of all direct and indirect exposures to a given relationship first at the Romanian level and then worldwide (SG);
- Use of the internal rating system: the Bank's internal rating system is a version of Societe Generale's rating system, customized and calibrated to the local business environment.
- o Transfer of non-performing customers to a division independent from the business.

Retail credit risk

Lending to individuals and to certain small and medium-sized enterprises is approached in a standardized manner, by designing products in line with identified market needs. Thus, the credit products are aimed at an identified target customer segment and have standard risk acceptance criteria attached, implemented by means of credit scores. BRD constantly monitors the risk of this portfolio, using objective and verifiable criteria, such as the debt service. Once a customer has reached a certain number of days of delay, the exposure is transferred to the responsibility of a well equipped recovery unit that is independent from the originating business function.

Interest rate risk and foreign exchange risk in the banking book (structural risks)

The interest rate and foreign exchange risks incurred both by the commercial activities and proprietary activities (transactions regarding the shareholders' equity, investments and issues of bonds) are hedged, to the extent possible, on an individual basis or by means of macro-hedging techniques, the remaining part is maintained within pre-established limits at prudent levels.

The main tool used in managing the interest rate risk is the gap analysis, along with a measure of the balance sheet sensitivity to the movements in the market interest rates. A set of limits is applied to such sensitivity and the compliance within those limits is monitored by ALCO on a monthly basis.

For the foreign exchange position (banking and trading book), the Bank has a set of limits set at prudent levels, monitored daily by CRCU.



9. RISK MANAGEMENT (continued)

Liquidity risk

The liquidity risk is associated with the incapacity to meet one's payment obligations on the due date, with reasonable costs.

The bank's liquidity management has two major components:

- monitoring the liquidity position and estimating the financing needs of the bank on the short, medium and long term, based on forecasts, and identifying the adequate financing solutions;
- o contingency planning including ongoing assessment of potential trends, events and uncertainties that could impact on the Bank's liquidity position.

For foreign currencies funding, the Bank's liquidity management is well integrated with Société Générale.

ALCO validates the basic principles for the organisation and management of liquidity risk, validates the Bank's financing programs, examines the reports on the future liquidity position, reviews the contingency scenarios and proposes appropriate actions to the Executive Committee.

Operational risk

Operational risk is the risk of losses resulting from inadequate or failed internal procedures, human errors, system-related errors and also external events.

The Bank employs the following three methodologies in managing operational risk: Risk and Controls Self-Assessment Methodology (RCSA); Operational Loss Data Collection (OLDC); and Key Risk Indicators Methodology (KRI).

RCSA is a structured preventive approach for identifying and assessing risks and implementing appropriate actions to prevent the risks identified and assessed as unacceptable, given the Bank's tolerance to such risks. OLDC is a methodology that allows for the systematic collection of operational risk losses exceeding a certain threshold, followed by direct reporting to the senior management. KRI is an approach using a set of indicators (by areas assessed as high risk) whose monitoring indicate possible adverse changes in the operational risk profile and triggers appropriate actions.

Besides these risk management methodologies, the Bank mitigates certain operational risks through insurance policies.



10. SOCIAL AND ENVIRONMENTAL RESPONSIBILITY

BRD development strategy is to conduct its activities respecting the environment, the human rights and freedoms and values of the Romanian society.

According to the policies of Société Générale Group, BRD involvement in projects of social solidarity and community environment arises internally through a responsible resources management and externally by controlling its own actions against the environment and by commitments made to the community.

Social solidarity

The most important BRD priorities in this field concerns: education, promoting and supporting talented young people, the fight against dropping out of school and the professional insertion of the persons excluded from the labour market, health.

A few of the 2011 projects:

- o *Week of solidarity:* 230 BRD employees have become donors for the internal program of salary donations "*Change a destiny. Give value to life.*" Their contribution to the program, doubled by the Bank, reaches almost 20 000 euro/Year. The total amount raised 2011 by the 1 500 donor employees engaged in the programme, reaches 200 000 euro. The money will be used for the education and labour market insertion of children and young people in need.
- O Citizen Awards 2011: More than 500 employees have voted on-line the project "Each child goes to kindergarten" promoted by the Association Ovidiu Rom. Due to their vote, the NGO has received the 2nd award of the competition Citizen Awards, representing funding amounting to 40 000 euro. This money allowed the organisation to include some more 80 children from poor communities in their program for preventing dropping out of school.
- Do you want to be Santa Claus: 2 350 children in need sent letters to all the Santas in BRD, who offered them presents 59 000 euro is the amount invested by the Bank's employees in this project for childrens' presents.

Culture

BRD has continued in 2011 its traditional partnerships with National Opera in Bucharest and Village Museum "Dimitrie Gusti", but has also supported museums art exhibitions and classical music concerts. The most important cultural axis in 2011 BRD strategy was the relationship with the French Cultural Centers in Romania.

Sport

For 11 years, BRD has been the Official Partner of the Romanian Cycling and Triathlon Federation and the sponsor of the Romanian Cycling Tour.

BRD has also become in 2011, Official Partner of the Romanian Handball Federation.

Tennis is also a very imporatnt axis in sponsorship strategy of BRD.



10. SOCIAL AND ENVIRONMENT RESPONSIBILITY (continued)

Besides the traditional BRD Futures circuit, the Bank has also become for three consecutive years (2011 – 2013) the Main Partner of international tennis tour "BRD Nastase Tiriac Trophy" – the most important sporting event in Romania in 2011.

Within a three year partnership (2010 - 2012), the Bak has continued to support the program dedicated to football talented children developed at Hagi Academy.

Environmental responsibility

BRD - Groupe Société Générale bought in 2011 carbon credit certificates, compensating thus, all C02 emissions for the year 2010. The investment in this environmental program reaches 630 000 euro.

BRD initiative is according to the policy of Société Générale, which has decided to completely neutralize its CO2 emmissions till 2012.

Volunteer in this program BRD has started mid 2010 the project "Plan Carbon" which which focuses on 3 main directions:

- 1. optimised consumption (especially electricity, paper, fuel),
- 2. increase of the energetic efficacy of the buildings
- 3. decrease in the negative impact of the IT activity on the environment.

In the mean time, several projects have been started aiming to improve the reporting process, implementation of national recycling programs, and the development within BRD of eco-responsible practices.

Since the launch of Plan Carbon, BRD has made significant investments especially in IT projects, videoconferencing systems, energy optimization and purchasing carbon certificates.

BRD also favours the eco behaviours of its collaborators and builds trustworthy relations with its suppliers, based on the development of eco-responsible practices, as well.

BRD undertakes to enforce its commitments and to make continuous progresses.



11. PROFIT DISTRIBUTION AND DISCHARGE OF THE BOARD OF DIRECTORS

Considering the aspects presented in this report, we submit for the approval of the General Meeting of the Shareholders of BRD:

- a) The individual financial statements of 2010, made up of:
 - Balance sheet;
 - Profit and loss account;
 - Informative data:
 - Statement of non-current assets;
 - Statement of changes in equity;
 - Cash flow statement;
 - Accounting policies and explanatory notes;
- b) Distribution of the profit of RON 465,265,368, as follows:

RON

Dividends payable to shareholders

116,316,342

Retained earnings

348,949,026

Given the above, the evolution of the dividend per share is presented below:

	2010	2011	2011/2010
Dividend per share (RON/share)	0.17957	0.1669	-7%
Distribution rate of the distributable profit	25%	25%	

c) Discharge of the Board of Directors

The Board of Directors Report and financial statements, together with explanatory notes are attached to this report.

President – Chief Executive Officer

Head of Financial Department

Guy Charles Marie POUPET

Stephane FORTIN

Principle /		Question	YE	NO	If NO, EXPLAIN:
Recommendation			\mathbf{S}		
P19		Is the issuer managed based on a dual system?		No	BRD - Groupe Société Générale S.A. ("BRD" or "the Bank") has adopted a unitary system of administration which meets the current needs of the Bank in terms of good administration and management of the company.
					By complying with the principles of clear separation of responsibilities between the Board of Directors and the executive management, by avoiding to involve the Board of Directors in the daily management of the bank, by having a majority number of non-executive directors, the management system of BRD is in full harmony with the objective of corporate governance, ensuring the transparency of information, the protection of the interests of both the shareholders and of other categories of concerned persons, as well as an efficient operation on the banking market.
P1	R1	Has the issuer elaborated Corporate Governance Statutes /			
		Regulations which would describe the main corporate governance aspects?	Yes		
		Are the Corporate Governance Statutes/ Regulation posted on the company website, with an indication of the latest update?	Yes		
	R2	Are the corporate governance structures, the positions, the powers and responsibilities of the Board of Directors (BoD) and of the executive management defined in the Corporate Governance Statutes / Regulations?	Yes		
	R3	Does the issuer's Annual Report include a chapter dedicated to corporate governance, describing all the relevant elements related to corporate governance, occurred during the previous financial year?	Yes		
		Does the issuer disseminate on the company's website information regarding the following aspects related to its corporate governance policy:	Yes		
		a) Description of its corporate governance structures?			
		b) Updated articles of incorporation?	Yes		
		c) Internal regulations / essential aspects thereof for each speciality commission / committee?		No	Corporate Gouvernance, the Annual Report and the Articles of Incorporation published on the bank website include relevant information regarding the organisation / operation and the

				powers of the major committees within the bank.
		d) The "Apply or Explain" statement?	Yes	
		e) The list of the members of the Board of Directors, indicating which of them are independent and/or non-executive, the members of the executive management and of the specialised committees / commissions?	Yes	
		f) A short version CV of each member of the Board of Directors and of the executive management?	Yes	
P2		Does the issuer respect the rights of the holders of financial instruments issued by such issuer, by providing them with equitable treatment and by submitting to their approval any changes in the conferred rights, within the special meetings of such holders?	Yes	
P3	R4	Does the issuer publish in a dedicated website section details on the General Meeting of the Shareholders (GMS): a) the notice of meeting of GMS?	Yes	
		b) the materials/documents related to the agenda and any other information regarding the items on the agenda?	Yes	
		c) forms of special power of attorney?	Yes	
	R6	Has the issuer elaborated and proposed to GMS any procedures for the orderly and efficient development of the GMS works, without nevertheless prejudicing the right of any shareholder of freely expressing their opinion on the matters under debate?	Yes	
	R8	Does the issuer disseminate, in a dedicated section of its website, the shareholders' rights and the rules and procedures for attending the GMS?	Yes	
		Does the issuer inform in due time (immediately after the GMS) all the shareholders, through the dedicated section on its website, on:	Yes	

		a) the decisions made within the GMS?			
		b) the detailed results of the vote?	Yes		
		Do the issuers disseminate, through a special section on their website, which is easily identifiable and accessible:	Yes		
		a) current reports / releases?b) the financial calendar, annual, half-yearly and quarterly reports?	Yes		
	R9	Is there within the issuing company a specialised department / person dedicated to the relation with the investors?	Yes		
P4, P5	R10	Does the BoD meet at least once a quarter to monitor the issuer's activity?	Yes		
	R12	Does the issuer hold a set of rules regarding the behaviour and the obligations to report the transactions with the shares or other financial instruments issued by the company ("the securities of the company") made in their own account by the directors and other involved natural persons?	Yes		
		If a member of the BoD or of the executive management or another involved person makes, on his/her own account, a transaction with the securities of the company, is this transaction communicated through the company website, according to the related Rules?		No	The members of the Board of Directors have the obligation to declare to the Bucharest Stock Exchange and to the National Securities Commission any transaction (buying or selling) they make with the securities of the bank and, thus, this information becomes public.
P6		Does the structure of the issuer's Board of Directors ensure a balance between the executive and the non-executive members (particularly, the independent non-executive directors) so that no person or limited group of persons can dominate, in general, the decision-making process of the BoD?	Yes		
P7		Does the structure of the issuer's Board of Directors ensure a sufficient number of independent members?	Yes		
P8	R15	Does the BoD have, in its activity, the support of advisory committees / commissions to examine specific themes chosen by the BoD and to advise it on such themes?	Yes		
		Do the advisory committees / commissions submit to the	Yes		

		BoD activity reports regarding the themes assigned by it?			
	R16	Does the Board of Directors use the evaluation criteria specified in Recommendation no. 16 to evaluate the independence of its non-executive members?	Yes		The independent, non-executive director of the bank meets the evaluation criteria specified by Law 31.
	R17	Do the members of the BoD permanently improve their knowledge by training in the field of corporate governance?	Yes		
P9		Does the election of the BoD members rely on a transparent procedure (objective criteria regarding their personal / professional qualification, etc.)?	Yes		
P10		Is there a Nomination Committee within the Company?		No	The evaluation of the potential candidates and the nominations for the position of BoD member are made by the Board of Directors.
P11	R21	Does the Board of Directors analyse at least once a year the need to set up a remuneration committee / policy for the directors and members of the executive management?	Yes		The Board of Directors has set up a Remuneration Committee. The Committee meets up once a year, on which occasion it also analyzes the remuneration policy.
		Is the remuneration policy approved by GMS?		No	The BRD remuneration policy is approved by the Board of Directors.
					The GMS approves the non-executive directors' remuneration for the current financial year, as well as the general limits for the additional remunerations due to the directors and officers.
	R22	Is there a Remuneration Committee made up exclusively of non-executive directors?	Yes		
	R24	Is the remuneration policy of the company presented in the Corporate Governance Statutes / Regulations?		No	The remuneration policy is formalised through a distinct document, approved by the Board of Directors of the bank.
P12, P13	R25	Does the issuer disseminate in English the information subject to the reporting obligations: a) periodic information (period supply of information)?	Yes		
		b) continuous information (continuous supply of information)?	Yes		
		Does the issuer prepare and disseminate the financial reporting according to IFRS?	Yes		

	R26	Does the issuer promote, at least once a year, meetings with financial analysts, brokers, rating agencies and other market specialists, in order to present to them the financial elements which are relevant for making investment decisions?	Yes	
	R27	Is there an Audit Committee within the company?	Yes	
	R28	Does the BoD or Audit Committee, as applicable, regularly examine the efficiency of financial reporting, internal control and risk management system adopted by the company?	Yes	
	R29	Is the Audit Committee formed exclusively of non- executive directors and does it have a sufficient number of independent directors?	Yes	
	R30	Does the Audit Committee meet at least twice a year, with the specific purpose of preparing and disseminating to the shareholders the half-yearly and annual results?	Yes	In 2011, the Audit Committee had 2 meetings, mainly dedicated to the analysis of the internal control activity. Starting with 2012, the Audit Committee has two more meetings dedicated to the evaluation of the financial results. There took place a first meeting for the reporting of the annual financial results of 2011.
	R32	Does the Audit Committee make recommendations to the BoD regarding the selection, appointment, reappointment and replacement of the financial auditor, as well as the terms and conditions of remuneration of the financial auditor?	Yes	Staring with the reporting of the financial results for 2011, the Audit Committee makes recommendations to the Board of Directors regarding the financial auditor.
P14		Has the BoD adopted a procedure for the purpose of identifying and properly solving the cases of conflicts of interests?	Yes	
P15	R33	Do the directors inform the BoD on the conflicts of interests as and when they occur and do they abstain from debating and voting on such matters, in compliance with the applicable legal provisions?	Yes	
P16	R34/ R35	Has the BoD adopted specific procedures in order to ensure the procedural correctness (criteria for identifying transactions with material impact, of transparency, objectivity, non-competition, etc.) and to identify transactions with involved parties?	Yes	The internal regulatory framework specific to financial reporting, the risk management policies ensure the conditions for identifying the transactions with involved parties.

P17	R36	Has the BoD adopted a procedure regarding the internal circuit and the disclosure to third parties of the documents and information regarding the issuer, by paying special attention to the information that can influence the evolution of the market price of its securities?	Yes	The professional ethics rules within the bank, as well as the instruction regarding insiders set rules and obligations regarding the flow of the information that can influence the evolution of the market price of the shares issued by BRD.
P18	R37/ R38	Does the issuer carry out activities with regard to the company's social and environmental responsibility?	Yes	

Chairman - CEO Guy POUPET Deputy CEO Petre BUNESCU DEPARTMENT 41 FORM OF PROPERTY 34 NAME OF THE CREDIT INSTITUTION: BRD GROUPE SOCIETE GENERAL BUSINESS (write the main business)

ADDRESS: BUCHAREST, 1st district

1-7 Ion Mihalache Bvd

PHONE: 301.68.25 FAX: 301.68.28 NUMBER WITH THE TRADE REGISTRY: J40/608/1991 NACE Code 6419

SOLE REGISTRATION NUMBER 361579

Other monetary intermediation activities

BALANCE SHEET as at December 31, 2011

- lei -

ASSETS	Position	Note	Financial year		
	code	Note	previous	ended	
A	В	C	1	2	
Cash and current accounts with Central Banks	010	2.1.	10,037,940,093	9,402,486,828	
Treasury bills and other bills eligible for refinancing with Central Banks					
	020	2.2.	3,861,463,777	4,781,276,175	
- treasury bills and similar securities					
·	023		3,861,463,777	4,781,276,175	
- other bills eligible for refinancing with Central Banks	026		0	0	
Loans and advances to credit institutions	030		1,693,145,468	994,837,960	
- on demand	033	2.3.a	182,052,246	317,887,015	
- others	036	2.3.b	1,511,093,222	676,950,945	
Loans and advances to customers	040	2.4.	29,755,088,902	30,446,605,334	
Bonds and other fixed-income securities	050	2.5.	0	95,583,118	
- issued by public bodies	053		0	95,583,118	
- issued by others, out of which:	056		0	0	
- own-debt securities	058		0	0	
Shares and other variable yield securities	060	4	52,936,465	58,949,368	
Equity investments, out of which:	070	2.6.	70,939,149	70,899,149	
- equity investments in credit institutions	075		29,017,185	29,017,185	
Investments in affiliated undertakings, out of which:	080	2.7.	66,614,472	66,701,767	
- Investments in credit institutions	085		0	0	
Intangible assets, out of which:	090		89,648,053	84,891,260	
- set-up costs	093		0	0	
- goodwill, if acquired for good and valuable consideration	096		0	0	
Tangible assets, out of which:	100		1,303,086,273	1,306,065,899	
-land and buildings for the operating activity	105		986,040,843	1,002,909,625	
Share capital subscribed and not paid in	110		0	0	
Other assets	120	2.8.	191,331,485	329,815,986	
Prepaid expenses and accrued income	130	2.9.	371,924,894	389,596,965	
Total Assets	140		47,494,119,031	48,027,709,809	

DIRECTOR, Last and first names GUY MARIE CHARLES POUPET

Signature

Unit stamp

PREPARED BY**

Last and first names1

ADINA ILEANA RADULESCU Head of General Accounting Division

Capacity²

Signature

Registration no. with the professional body

^{*} According to the classification in force as of 01.01.2008.

^{**} Government Ordinance no. 65/1994 regarding the organisation of forensic accounting and of certified public accountants, republished

¹ Annual financial statements are signed by the authorised persons, and also include their name in print.

² The capacity of the person who prepared the financial statements is filled in as follows:

⁻ economic manager, chierf-accountant or another person authorised to fill in this position, as per the law

⁻ natural or juridical persons, authorised according to the law, members of the Romanian Association of Chartered Acountants and Certified Public Accountants

BALANCE SHEET as at December 31, 2011

- lei -

LIABILITIES	Position		- lei Financial year		
	code	Note	previous ended		
A	В	С	1	2	
Amounts owed to credit institutions	300	2.10.	10,418,908,719	10,967,856,475	
- on demand	303		607,989,422	695,752,035	
- at term	306		9,810,919,297	10,272,104,440	
Amounts owed to customers	310	2.11.	29,624,968,258	30,077,928,761	
- deposits, out of which:	313		19,271,514,899	20,348,472,286	
- on demand	314		3,097,028,403	2,893,714,338	
- at term	315		16,174,486,496	17,454,757,948	
- other liabilities, out of which:	316		10,353,453,359	9,729,456,475	
- on demand	317		10,229,089,070	9,599,505,443	
- at term	318		124,364,289	129,951,032	
	220		725 000 000		
Debts evidenced by certificates:	320	6	735,000,000	0	
- interbank debts evidenced by certificates, bonds, outstanding negociable debt securities	323		735,000,000	0	
- other securities	326		0	0	
Other liabilities	330	2.13.	619,073,303	545,968,308	
Deferred income and accruals	340	2.14.	392,341,837	370,417,408	
Provisions, out of which:	350	8	85,962,204	94,551,699	
- provisions for pensions and similar obligations	353		39,100,728	48,258,305	
- provision for taxes	355		0	0	
- other provisons	356		46,861,476	46,293,394	
Subordinated debt	360		856,960,000	863,940,000	
Share capital	370		696,901,518	696,901,518	
Share premium	380		0	0	
Reserves	390		514,623,853	520,648,392	
- legal reserves	392		244,156,714	244,156,714	
- statutory or contractual reserves	394		0	0	
- reserves for banking risks	396		269,358,296	269,358,296	
- reserve for mutual aid	397		0	0	
- mutual guarantee reserve	398		0	0	
- other reserves	399		1,108,843	7,133,382	
Revaluation reserves	400		498,547,767	497,074,062	
Own shares (-)	410		0	0	
Retained earnings					
- Profit	423		2,550,241,737	2,927,157,818	
- Loss	426		0	0	
Profit or loss for the financial year					
- Profit	433		500,589,835	465,265,368	
- Loss	436		0	0	
Distribution of the profit	440				
Total liabilities	450		47,494,119,031	48,027,709,809	

DIRECTOR, Last and first names GUY MARIE CHARLES POUPET

Signature

Unit stamp

PREPARED BY**

Last and first names¹
Capacity²

ADINA ILEANA RADULESCU Head of General Accounting Division

Registration no. with the professional body

Signature

OR

^{**} Government Ordinance no. 65/1994 regarding the organisation of forensic accounting and of certified public accountants, republished

¹ Annual financial statements are signed by the authorised persons, and also include their name in print.

 $^{^{2}}$ The capacity of the person who prepared the financial statements is filled in as follows:

⁻ economic manager, chierf-accountant or another person authorised to fill in this position, as per the law

⁻ natural or juridical persons, authorised according to the law, members of the Romanian Association of Chartered Acountants and Certified Public Accountants

BALANCE SHEET as at December 31, 2011

- lei -

OFF-BALANCE SHEET ITEMS	Position	Note	Financial year		
	code	Note	previous	ended	
A	В	С	1	2	
Contingent liabilities, out of which:	600		8,379,271,301	7,401,820,708	
- acceptances and endorsements	603		5,954,008,548	5,412,985,036	
- collaterals and pledged assets	606		2,265,123,806	1,961,238,039	
Commitments, out of which:	610		3,337,384,237	4,337,313,903	
- commitments of sale and repurchase	615		-	-	

DIRECTOR, PREPARED BY** Last and first names

GUY MARIE CHARLES POUPET

Last and first names¹

ADINA ILEANA RADULESCU Head of General

Signature

Capacity²

Accounting Division

Signature

Unit stamp Registration no. with

the professional body

^{**} Government Ordinance no. 65/1994 regarding the organisation of forensic accounting and of certified public accountants, republished

Annual financial statements are signed by the authorised persons, and also include their name in print.

² The capacity of the person who prepared the financial statements is filled in as follows:

⁻ economic manager, chierf-accountant or another person authorised to fill in this position, as per the law

⁻ natural or juridical persons, authorised according to the law, members of the Romanian Association of Chartered Acountants and Certified Public Accountants

PROFIT AND LOSS ACCOUNT as at December 31, 2011

Name of item	Position	Note	Fin	- lei -
Nume of tem	Code	C	previous	ended
Interest and similar income, out of which:	010	9.1	3,676,362,994	3,542,489,527
- from bonds and other fixed income securities	015		108,088,880	271,578,494
Interest and similar expenses	020	9.2	1,340,381,583	1,263,550,870
Income from securities, out of which	030		2,342,296	2,787,353
- income from shares and other variable yield securities	033		0	0
- income from equity investments	035		2,342,296	2,787,353
- income from investments in related parties	037		0	0
Commission income	040	9.3	762,637,820	797,519,326
Commission expenses	050	9.4	105,108,138	119,946,134
Net profit / loss from financial operations	060	9.5	546,816,724	333,621,576
Other operating income	070	9.6	91,990,982	105,107,412
General administrative expenses	080		1,129,060,310	1,151,748,224
- Staff expenses, out of which:	083	10	641,162,033	645,742,042
- Salaries	084		468,456,137	469,978,203
- Social security, out of which:	085		134,597,351	134,042,947
- pension related costs	086		101,041,515	100,122,082
- Other administrative expenses	087	9.8	487,898,277	506,006,182
Value adjustments in respect of tangible and intangible assets	090		128,711,970	138,591,375
Other operating expenses	100	9.7	230,357,370	261,009,916
Value adjustments on receivables and provisions for contingent liabilities				
and commitments	110		4,262,937,613	3,969,187,780
Reversal of value adjustments on receivables and provisions for contingent				
liabilities and commitments	120		2,713,729,319	2,680,422,375
Value adjustments on transferable securities - non-current financial assets -				
investments and shares held in related parties	130		0	39,999
Reversal of value adjustments on transferable securities - non-current				
financial assets - investments and shares held in related parties	140		6,669,959	4,130,152
Profit or loss on ordinary activities				
- Profit	153		603,993,110	562,003,423
- Loss	156		0	(
Extraordinary income	160		0	(
Extraordinary charges	170		0	

- lei -

Name of item	Position	Note	Financial year		
	Code	C	previous	closed	
Result of the extraordinary activity					
- Profit	183		0	0	
- Loss	186		0	0	
Total income	190		19,038,922,118	21,534,729,448	
Total expenses	200		18,434,929,008	20,972,726,025	
Gross result					
- Profit	213		603,993,110	562,003,423	
- Loss	216		0	0	
Income tax	220		103,403,275	96,738,055	
Other taxes	230		0	0	
Net result for the year					
- Profit	243		500,589,835	465,265,368	
- Loss	246		0	0	

DIRECTOR, Last and first names GUY MARIE CHARLES POUPET PREPARED BY* Last and first names1

ADINA ILEANA RADULESCU

Signature

Capacity² Signature Head of General Accounting Division

Unit stamp

Registration no. with the professional body

^{*} Government Ordinance no. 65/1994 regarding the organisation of forensic accounting and of certified public accountants, republished

Annual financial statements are signed by the authorised persons, and also include their name in print.

² The capacity of the person who prepared the financial statements is filled in as follows:
- economic manager, chierf-accountant or another person authorised to fill in this position, as per the law

⁻ natural or juridical persons, authorised according to the law, members of the Romanian Association of Chartered Acountants and Certified Public Accountants

STATEMENT OF CASH FLOWS as at December 31, 2011 - indirect method -

Name of ratio	Position		Financial y	ear	
- 1	code	Note	previous	ended	
Net Result	01		500,589,835	465,265,368	
Income items that do not generate cash flows regarding the operating activity					
± set-up or accrual of adjustments for depreciation and of provisions	02		1,118,394,177	981,360,725	
+ depreciation expenses	03		128,711,970	138,591,375	
± other adjustments to the elements that do not generate cash flows	04		-	-	
± adjustments to the elements included in the investment or financing	05				
activities	03		8,465,828	4,864,120	
± other adjustments	06		17,347,289	30,741,435	
Sub-total (lines 01 to 06)	07		1,773,509,099	1,620,823,024	
Changes in operating assets and liabilities after adjustments of elements that do not generate cash flows regarding the operating activity					
± securities that are not financial assets	08		(1,776,759,350)	(1,024,914,801)	
± receivables from credit institutions	09		(528,891,141)	2,323,844,872	
± receivables from customers	10		108,183,598	(1,424,124,990)	
± accrued receivables	11		(237,894,239)	(303,109,052)	
± other operating assets	12		139,542,556	(34,550,068)	
± debts to credit institutions	13		(4,267,648,073)	2,382,202,256	
± debts to customers	14		353,823,849	452,960,503	
± accrued debts	15		(71,466,693)	18,921,743	
± other operating liabilities	16		57,520,193	(113,948,943)	
=- cash payments representing corporate tax	17		(194,516,746)	(79,870,638)	
Cash flows from operating activities					
(lines 07 to 17)	18		(4,644,596,947)	3,818,233,906	
Cash flows from investment activities					
- cash payments for the acquisition of subsidiaries or other sub-units	19		-	_	
+ cash collections from the sale of subsidiaries or other sub-units	20		-	-	
+ cash collections representing dividends received	21		2,342,296	2,787,353	
=- cash payments for the acuisition of securities that are financial assets	22		(6,257,776)	-	
+ cash collections from the sale of securities that are financial assets	23		-	=	
+ cash collections representing interests received	24		-	-	
- cash payments for the acquisition of land and fixed assets, intangible assets and other long-term assets	25		(125,616,744)	(139,220,308)	
+ cash collections from the sale of land and fixed assets, intangible assets and			` ' '	, , , , , , , , , , , , , , , , , , , ,	
other long-term assets	26		5,810,194	1,687,331	
- other cash payments regarding investment activities	27		-	-	
+ other cash payments regarding investment activities	28		-	-	
Cash flows from investment activities			(123,722,030)	(134,745,624)	
(lines 19 to 28)	29		(===,:==,:==)	(,0,02 .)	
The same of the sa	1				

Name of ratio	Position	NT. 4	Financial year			
	code	Note	previous	ended		
Cash flows from financing activities						
+ cash collections from debts made by securities and subordinated debts						
	30		=	(735,000,000)		
- cash payments regarding debts made by securities and subordinated debts						
	31		-	-		
+ cash collections from the issuance of shares						
	32		-	=		
- cash payments for the acquisition of own shares	33		-	-		
=+ cash collections from the sale of own shares	34		-	-		
- cash payments representing dividends	35		(195,043,737)	(125,149,683)		
- other cash payments regarding financing activities	36		(12,343,054,565)	(8,442,395,500)		
+ other cash collections from financing activities	37		17,062,502,080	6,609,141,002		
Cash flows from financing activities						
(lines 30 to 37)						
	38		4,524,403,778	(2,693,404,181)		
Cash at the beginning of the period	39		2,469,352,813	2,225,437,614		
± Cash flows from operating activities (line 18)	40		(4,644,596,947)	3,818,233,906		
± Cash flows from investment activities (line 29)	41		(123,722,030)	(134,745,624)		
± Cash flows from financing activities (line 38)	42		4,524,403,778	(2,693,404,181)		
± Effect of the variation of the rate of exchange on the cash	43		-	=		
Cash at the end of the period						
(lines 39 to 43)	44		2,225,437,614	3,215,521,715		

DIRECTOR,
Last and first names
GUY MARIE CHARLES POUPET
Last and first names
Signature
Last and first names
Capacity²
Signature

Unit stamp

PREPARED BY*

ADINA ILEANA
RADULESCU
Head of General Accounting
Division

Registration no. with
the professional body

^{*} Government Ordinance no. 65/1994 regarding the organisation of forensic accounting and of certified public accountants, republished

¹ Annual financial statements are signed by the authorised persons, and also include their name in print.

 $^{^{2}}$ The capacity of the person who prepared the financial statements is filled in as follows:

⁻ economic manager, chierf-accountant or another person authorised to fill in this position, as per the law

⁻ natural or juridical persons, authorised according to the law, members of the Romanian Association of Chartered Acountants and Certified Public Accountants

STATEMENT OF CHANGES IN EQUITY as at December 31, 2011

							- RON -
			Inc	crease	Decr	ease	
Equity item	Note	Balance as at January 1st	Total, out of which:	by transfer	Total, out of which	by transfer	Balance as at December 31
0	1	2	3	4	5	6	7
Subscribed capital		696,901,518	-	-	-	-	696,901,518
Capital premiums		-	-	-	-	-	-
Legal reserves		244,156,714	-	-	-	-	244,156,714
Reserves provided for by the articles of association or contracts		-	-	-	-	1	-
General reserve for credit risk		98,596,363	-	-	-	-	98,596,363
Reserve for general banking risks		170,761,933	-	-	-	-	170,761,933
Revaluation reserves		498,547,767	-	-	1,473,705	1,473,705	497,074,062
Own shares (-)		-	-	-	-	-	-
Mutual aid reserve		-	-	-	-	-	-
Mutual guarantee reserve		-	-	-	-	-	-
Other reserves		1,108,843	6,024,539	-	-	1	7,133,382
Retained earnings							
Profit not distributed		2,507,089,250	500,589,835	500,589,835	125,147,459	-	2,882,531,626
Loss not covered		-	-	-	-	-	-
Retained earnings from first-time application of IAS, less IAS 29							
Credit balance		-	-	-	-	-	-
Debit balance		-	-	-	-	-	-
Retained earnings from correction of accounting errors Sold creditor							
Sold debitor							
Retained earnings representing surplus from revaluation reserves		-	-	-	-	-	-
Retained earnings from adopting accounting regulations compliant with European directives Credit balance		-	-	-	-	-	-
Debit balance		43,152,487	1,473,705	1,473,705	-	-	44,626,192
Profit or loss for the year		-					-
Credit balance		500,589,835	465,265,368	-	500,589,835	500,589,835	465,265,368
Debit balance		-	-	-	-	-	-

Note:

Figures, as in the example above, must be accompanied by information regarding:

- nature of changes;
- tax treatment applied, where applicable;
- any other significant information.

DIRECTOR, PREPARED BY*

Last and first names

GUY MARIE CHARLES POUPET

ADINA ILEANA RADULESCU Head of General Accounting

Signature Signature

Unit stamp Registration no. with the professional body

^{*} Government Ordinance no. 65/1994 regarding the organisation of forensic accounting and of certified public accountants, republished

Annual financial statements are signed by the authorised persons, and also include their name in print.

² The capacity of the person who prepared the financial statements is filled in as follows:

⁻ economic manager, chierf-accountant or another person authorised to fill in this position, as per the law

STATEMENT OF CHANGES IN EQUITY as at December 31, 2011

							Other equity								
	Note	Share capital	Capital premiums	Legal reserves	Profit or loss of the financial year	Reserves provided for in the articles of association or contracts	for credit rick	Reserve for general banking risks	Own shares (-)	Revaluation reserves	Mutual aid reserve	Mutual guarantee reserve	Retained earnings	Other equity	Total equity
Balance at the end of the financial year 2010		696,901,518	-	244,156,714	500,589,835	-	98,596,363	170,761,933	-	498,547,767	-	-	2,550,241,737	1,108,843	4,760,904,710
Changes (increase or decrease), out of which:		-	-	-	-	-	-	-	-	-	-	-	-	-	=
=- Increase of Share capital		-	-	-	-	-	-	-	-	-	-	-	-	-	-
- profit allocation for 2010		-	-	-	-	-	-	-	-	-	-	-	(125,147,459)	-	(125,147,459)
- allocations to reserves		-	-	-	-	-	-	-	-	-	-	-	-	-	-
- profit of 2010		-	-	-	(500,589,835)	-	-	-	-	-	-	-	500,589,835	-	-
- profit of 2011		-	-	-	465,265,368	-	-	-	-	-	-	-	-	-	465,265,368
- profit allocation for 2011		-	-	-	-	-	-	-	-	-	-	-	-	-	-
- surplus from revaluation of fixed assets		-	-	-	-	-	-	-	-	(1,473,705)	-	-	1,473,705	-	-
- revaluation reserves for 2011		-	-	-	-	-	-	-	-	-	-	-	-	-	-
-other changes		-	-	-	-	-	-	-	-	-	-	-	-	6,024,539	6,024,539
Balance at the end															
of the financial year 2011		696,901,518	_	244,156,714	465,265,368	-	98,596,363	170,761,933	-	497,074,062	-	-	2,927,157,818	7.133,382	5,107,047,158

Note:

Signature

Figures, as in the example above, must be accompanied by information regarding:

- nature of changes;
- tax treatment applied, where applicable;

any other significant information.

DIRECTOR, PREPARED BY*

Last and first names ADINA ILEANA RADULESCU GUY MARIE CHARLES POUPET

> Head of General Accounting Signature

Unit stamp Registration no. with the professional body

- economic manager, chierf-accountant or another person authorised to fill in this position, as per the law

^{*} Government Ordinance no. 65/1994 regarding the organisation of forensic accounting and of certified public accountants, republished

 $^{^{1}}$ Annual financial statements are signed by the authorised persons, and also include their name in print.

² The capacity of the person who prepared the financial statements is filled in as follows:

⁻ natural or juridical persons, authorised according to the law, members of the Romanian Association of Chartered Acountants and Certified Public Accountants

INFORMATIVE DATA

30	- RON -										
I. INCOME DATA	Position code	Number of units	Amounts								
A	В	1	2								
Units with profit	101	1	465,265,368								
Units with loss	102	0	0								

	Position	Total		of which:
II. DATA ON OVERDUE PAYMENTS			For current	
	code	col.2 + 3	business	For investment business
A	В	1	2	3
OVERDUE PAYMENTS – TOTAL	Б	-		
VERDOETH MENTS TOTAL				
	201			
pos.202+206+212 la 216+221+222+227), of which:	201			
posi202+200+212 in 210+221+222+327), or windin		0	0	0
Outstanding accounts payable – TOTAL (pos. 203 to			-	· ·
205),				
	202			
of which:		0	0	0
- more than 30 days	203	0	0	0
- more than 90 days	204	0	0	0
- more than 1 year	205	0	0	0
Arrears to national insurance fund – TOTAL (pos.207 to				
211),				
of which:	206			
of which.		0	0	0
- contributions to public social insurance, due by		0	0	0
employers, employees and other assimilated				
persons	207			
Persons		0	0	0
- contributions to social health insurance fund	208			
	208	0	0	0
- contribution to additional pension	209	0	0	0
- contributions to unemployment insurance budget	210			
		0	0	0
- other personnel-related debts	211	0	0	0
Arrears to special funds and other funds' budgets	212	0	0	0
Arrears to other creditors	213	0	0	0
Overdue taxes and fees to the State budget	214	0	0	0
Overdue taxes and fees to the local budgets	215			
	215	0	0	0
Received loans overdue TOTAL				
(pos.217 la 220), of which:	216	0	0	0
- arrears less than 30 days old				
•				
	217			
		0	0	0
- arrears more than 30 days old				
	218			
		0	0	0
- arrears more than 90 days old	219	0	0	0
- arrears more than 1 year old	220	0	0	0
Overdue interests on received loans				
	221			
Overdue each demonstrational TOTAL (200		0	0	0
Overdue cash deposits received - TOTAL (pos.223 to				
226),	222*)			
din care:		0		0
- arrears less than 30 days old		0	0	0
- arrears less than 50 days old	223*)			
		0	0	0
- arrears more than 30 days old	224*)	0		0
- arrears more than 90 days old	-	0	0	0
- arrears more man 90 days old	225*)	0	0	0
- arrears more than 1 year old	226*)	0	0	0
Overdue interests on cash deposits received			*	Ť
**************************************	227*)	0	0	0



50				
	III. AVERAGE NUMBER OF EMPLOYEES	Position code	December 31, last year	December 31, current year
	A	В	1	2
Average numb	er of employees	301	7,980	8,011

IV. PAYMENTS OF INTERESTS AND ROYALTIES	Position	Amounts
	code	- RON -
Gross income from interests paid by Romanian juridicak persons to non-		
resident natural persons from the EU Member States, of which:		
	401	6,110,940
- tax payable to the State Budget	402	665,216
Gross income from interests paid by Romanian juridical persons to		
affiliated**) non-resident natural persons from the EU Member States, of		
which:	403	134,674,392
- tax payable to the State Budget		
	404	9,957
Income from royalties paid by Romanian juridical persons to affiliated non-		-
resident juridical persons from the EU Member States, of which:		
	405	
- tax payable to the State Budget	406	-

V. MEAL TICKETS	Position	Amounts
	code	- RON -
Counter-value of meal tickets given to employees		16,066,789
	501	

VI. INNOVATION EXPENSES***)	Position	Amounts				
	code	- RON -				
		December 31, last year	December 31, current year			
A	В					
- innovation expenses finalised during the period	601	0	0			
'- innovation expenses finalising during the period	602	0	0			
		0	0			
- innovation expenses abandonned during the period	603					

^{*)} to be completed by credit institutions only

DIRECTOR,

Last and first names

GUY MARIE CHARLES POUPET

PREPARED BY****

Last and first names¹

ADINA ILEANA RADULESCU

Capacity²

Head of General Accounting

Signature

Signature

Unit stamp Registration number with

the professional body

^{**)} For the statute of "affiliated juridical persons", there shall be considered the provisions of art.7 point.21 in Law no.571/2003 on the Tax regime, as further amended and completed.

^{***)} Innovation expenses are determined according to the Commission Regulation no. 1450/2004, published in the Official Journal of the European Union, series L267/14.08.2004.

^{**} Government Ordinance no. 65/1994 regarding the organisation of forensic accounting and of certified public accountants, republished

¹ Annual financial statements are signed by the authorised persons, and also include their name in print.

² The capacity of the person who prepared the financial statements is filled in as follows:

 $^{-\} economic\ manager,\ chier f-account ant\ or\ another\ person\ authorised\ to\ fill\ in\ this\ position,\ as\ per\ the\ law$

STATEMENT OF NON-CURRENT ASSETS

40 - RON -

40							- RON -
GF	ROSS VALUE OF	Cod	Sold initial		Red	uceri	Sold final
NON-	CURRENT ASSETS	pozitie		Cresteri	Total	din care: dezmembrari	(col.5=1+2-3)
						si casari	
	A	В	1(1)	2(2)	3(3)	4(4)	5(5)
INTANGIBLE ASSI	ETS						
Goodwill		101	45,033,322	0	0	0	45,033,322
Set-up costs		102	0	0	0	0	0
Other intangible as	ssets	103	182,924,956	20,204,321	13,581	0	203,115,696
Advances and intar	ngible assets in progress	104	13,056,333	16,530,403	16,207,739	0	13,378,997
TOTAL (pos.101 to	104)	105	241,014,611	36,734,724	16,221,320	0	261,528,015
TANGIBLE ASSET	rs -						
Land		106	63,011,909	5,143,945	0	0	68,155,854
Land improvement	ts	107	0	0	0	0	0
Buildings		108	1,040,338,896	60,217,785	1,968,098	608,969	1,098,588,583
Plant and machines	ry	109	120,617,040	9,551,069	3,355,784	2,586,512	126,812,325
Measurement, cont	trol and adjustment devices	110	213,417,599	33,817,575	33,576,963	33,358,339	213,658,211
Means of transport	ation	111	21,008,314	926,489	5,634	2,169	21,929,169
Fixtures and fittings	s	113	287,961,408	81,320,744	18,869,156	6,622,241	350,412,996
Advances and rang	gible assets in progress	114	83,895,005	123,657,232	127,998,597	8,619	79,553,640
TOTAL (pos.106 to	114)	115	1,830,250,171	314,634,839	185,774,232	43,186,849	1,959,110,778
FINANCIAL ASSET	TS						
Public bonds and a	ssimilated	116	0	0	0	0	0
Bonds and other fix	xed-income securities	117	0	0	0	0	0
Investments in affi	liated undertakings	118	66,614,472	2,000,000	1,912,705	0	66,701,767
Participating intere	ests and portfolio activities	119	73,110,168	4,072,581	42,700	0	77,140,049
TOTAL (lines 116 to	0 119)	120	139,724,640	6,072,581	1,955,405	0	143,841,816
NON-CURRENT AS	SSETS - TOTAL						
(lines 105+115+120))	121	2,210,989,422	357,442,144	203,950,957	43,186,849	2,364,480,609

40 - RON -

			1	Depreciation	1
DEPRECIATION OF	Position	Initial	Depreciation	of	Depreciation
NON-CURRENT ASSETS	code	balance	during the year	retired	at year-end
		!	1	non-current	(col.9=6+7-8)
			<u> </u>	assets	<u> </u>
A	В	6(1)	7(2)	8(3)	9(4)
INTANGIBLE ASSETS			ſ <u>'</u>		1
Goodwill	131	45,033,322	0'	0	45,033,322
Set-up costs	132	0	0'	0	0
Other intangible assets	133	106,333,235	25,270,505	307	131,603,433
TOTAL (pos.131 to 133)	134	151,366,557	25,270,505	307	176,636,755
TANGIBLE ASSETS			1		1
Land improvements	135	0	0'	0	<u> </u>
Buildings	136	117,309,963	47,048,554	523,705	163,834,812
Plant and machinery	137	73,764,762	19,058,497	2,563,181	90,260,078
Measurement, control and adjustment devices	138	173,227,200	28,316,855	32,315,207	169,228,848
Means of transportation	139	16,342,579	2,069,554	7,780,242	10,631,891
Fixtures and fittings	141	146,519,395	78,187,221	5,617,366	219,089,250
TOTAL (pos.135 to 141)	142	527,163,899	174,680,681	48,799,701	653,044,879
DEPRECIATIONS - TOTAL			1		[
(pos.134+142)	143	678,530,456	199,951,186	48,800,008	829,681,634

- RON -

PROVISIONS FOR NON-CURRENT ASSETS	Position	Initial balance	Provisions created	Write-back	Final balance
IMPAIRMENT LOSSES	Code		during the year	of provisions	(col.13=10+11-12)
A	В	10(1)	11(2)	12(3)	13(4)
INTANGIBLE LOSSES					
Goodwill	151	0	0	0	0
Set-up costs	152	0	0	0	0
Other intangible assets	153	0	0	0	0
Advances and intangible assets in progress	154	0	0	0	0
TOTAL (pos.151 to 154)	155	0	0	0	0
TANGIBLE ASSETS					
Land	156	0	0	0	0
Land improvements	157	0	0	0	0
Buildings	158	0	0	0	0
Plant and machinery	159	0	0	0	0
Measurement, control and adjustment devices	160	0	0	0	0
Means of transportation	161	0	0	0	0
Fittings an fixtures	163	0	0	0	0
Advances and tangible assets in progress	164	0	0	0	0
TOTAL (pos.156 to 164)	165	0	0	0	0
FINANCIAL ASSETS					
Public bonds and assimilated	166	0	0	0	0
Bonds and other fixed-income securities	167	0	0	0	0
Investments in affiliated undertakings	168		0	0	
Participating interests and portfolio activities	169	0	0	0	0
TOTAL (pos.166 to 169)	170	0	0	0	0
PROVISIONS FOR IMPAIRMENT LOSSES - TOTAL					
(pos.155+165+170)	171	0	0	0	0

DIRECTOR,	PREPARED BY**
Last and first names	ADINA ILEANA
GUY MARIE CHARLES POUPET	Last and first names RADULESCU
	Head of General
Signature	Capacity ² Accounting Division
	Signature
Unit stamp	Registration no. with
	the professional body

^{*} According to the classification in force as of 01.01.2008.

- economic manager, chierf-accountant or another person authorised to fill in this position, as per the law

OR

- natural or juridical persons, authorised according to the law, members of the Romanian Association of Chartered Acountants and Certified Public Accountants

^{**} Government Ordinance no. 65/1994 regarding the organisation of forensic accounting and of certified public accountants, republished

¹ Annual financial statements are signed by the authorised persons, and also include their name in print.

² The capacity of the person who prepared the financial statements is filled in as follows:



(Amounts in RON unless otherwise specified)

General Information

BRD – Groupe Société Générale SA ("BRD" or the "Bank"), a joint-stock company with private equity, began its activity as a state-owned banking company at the end of 1990, by taking over the assets of the former Investment Bank.

Starting of March 1999, the Bank has been a member of the Société Générale Group, headquartered in 29 Boulevard Haussmann, 75009, Paris, France.

The Bank has its head office in Bucharest, 1-7 Ion Mihalache Boulevard, and is registered with the Trade Register as a joint-stock company.

The Bank operates as a sole business entity, with a high degree of homogeneity between its products and services, between the risks and the benefits generated by them, between the activities of the Bank and the corresponding legal regulations.

The Bank offers a wide range of services consisting in: demand and term deposits, deposit certificates, domestic and external market operations, extension of loans, cards operations and derivative financial instruments, as well as other banking services, both to corporate and private customers.

BRD holds stakes in Romanian and foreign companies, presented in detail in note 14 herein.

The structure of the Bank's shareholders is the following:

		December		December
		31', 2010		31', 2011
BRD Shareholders	Number of shares (nominal value – 1RON)	%	Number of shares (nominal value – 1RON)	%
Société Générale	413,721,288	59.37%	419,313,688	60.17%
SIF Banat Crişana	32,463,577	4.66%	32,463,577	4.66%
SIF Oltenia	38,373,908	5.51%	32,329,238	4.64%
SIF Muntenia	28,845,330	4.14%	28,897,930	4.15%
SIF Transilvania	30,434,290	4.37%	26,294,708	3.77%
Fondul Proprietatea SA	-	0.00%	25,387,456	3.64%
SIF Moldova	26,945,688	3.87%	22,869,718	3.28%
Alţi acţionari	91,272,387	13.08%	109,345,203	15.69%
Banca Europeană pentru	34,845,050	5.00%	-	0.00%
Reconstrucție și Dezvoltare ("BERD")				
Total	696,901,518	<u>100%</u>	696,901,518	<u>100%</u>

BRD shares have been listed in the 1st category of the Bucharest Stock Exchange since January 15, 2001, and included in the BET, BET C and ROTX indexes.

During 2011, the price of the share varied between a minimum of RON 10.1 and a maximum of RON 15.8.



(Amounts in RON unless otherwise specified)

The stock market capitalisation of BRD as at 31.12.2011 was of MRON 7,463.82 (calculated at the closing price of RON 10.71).

Basis of the presentation

BRD applies the Order no. 13/2008 of the National Bank of Romania for the approval of the Accounting norms in compliance with the European directives, applicable to credit institutions, as subsequently amended and completed, these financial statements being prepared according to the Accounting Law no. 82/1991, republished and to regulation no.3 / 2009 concerning classification of loans and investments and the establishment, regulation and use of risk provisions.

The financial statements include:

- Balance sheet;
- Profit and loss account;
- Statement of changes in equity;
- Cash flow statement;
- Accounting policies and notes to the financial statements.

The RON/EUR rates of exchange used in the financial statements are:

Rate as at Dec.31, 2010 4.2848 Rate as at Dec.31, 2011 4.3197

The RON/USD rates of exchange used in the financial statements are:

Rate as at Dec.31, 2010 3.2045 Rate as at Dec.31, 2011 3.3393



(Amounts in RON unless otherwise specified)

Note1. Accounting principles, policies and methods

a) Cash, current accounts with Central Bank

The cash includes the cash on hand (Romanian and foreign banknotes and coins that are legal tender, including the ones in the ATMs and foreign exchange automatic machines - ASV), travellers' cheques bought and not remitted to the issuers for collection.

The current accounts with Central Bank represent the balances of the cash accounts with the central bank, the National Bank of Romania ("NBR"), including the minimum legal reserve.

b) Public bonds and other securities accepted for refinancing at the central bank

This item includes treasury bills and debt securities on public bodies, issued in Romania, as well as the similar instruments issued abroad, where they are accepted for refinancing by the central bank of the country or countries in which the credit institution is set.

It also includes other securities accepted for refinancing by the central banks, i.e. the securities held in the portfolio, which were purchased from credit institutions or from the customers, if accepted as per the national legislation for refinancing by the central bank of the country or countries in which the credit institution is set.

The securities presented in this balance sheet item are the financial assets represented by a security, a public bond or a bond tradable on a regulated market, or any security, public bond or bond having been subject to a transaction for valuable consideration, knowingly made by two parties in normal commercial conditions.

The securities included in this item may be classified in trading securities, securities available for sale and securities held to maturity.

Trading securities

Trading securities are those securities mainly purchased to generate profit following the short-term fluctuations of the price or of the intermediary's margin. Securities are classified as trading securities if, irrespective of the reason for which they were purchased, they represent a part of a portfolio for which there is proof of a recent actual rhythm of obtaining short-term gains.

Public bonds classified as trading securities are initially evaluated at the acquisition cost, made up of the purchase price (the purchase expenses are not included).

After the initial recognition, trading securities are evaluated at their market value, and the differences from revaluation are entered in the accounting books under the incomes or expenses accounts, as applicable.

For the instruments for which there is no active market, the evaluation is made based on the generally accepted evaluation models or techniques, so as to ensure a reasonable expression of the market value.

The assignment of the trading securities is entered in the books at the sale price, and the differences between the sale price and the book value are entered in the incomes or expenses accounts, as applicable.

Transfers from the trading securities category to other categories (securities available for sale and securities held to maturity) are allowed only in rare situations, namely situations



(Amounts in RON unless otherwise specified)

determined by singular, uncommon events and with a very low probability of reoccurrence in the near future. It is not allowed to reclassify securities from other securities categories as trading securities.

Securities available for sale

Securities available for sale are those securities, other than the ones representing fixed assets, which cannot be classified as trading securities or as securities held to maturity.

Securities available for sale are initially evaluated at the acquisition cost, made up of the purchase cost, including the acquisition expenses, and the interests computed for the elapsed period.

Where the acquisition price is different from the repayment price, the difference is amortized for the remaining life of the security, based on the expenses or incomes, as the case may be.

After the initial recognition, securities available for sale are revaluated at the lowest between the market value and the purchase cost. Provisions for depreciation are made for the negative difference between the two. The positive difference between the market value and the acquisition cost of the securities available for sale is presented in the explanatory notes. The unquoted securities available for sale are evaluated based on the evaluation techniques or, for the unquoted ones, based on the pricing models. These assets are evaluated by using models that can incorporate data obtained on the market and/or following presumptions regarding financial performance.

For fixed-income securities classified as securities available for sale, the receivables from the interests calculated for the period between their issuance and the acquisition time (the elapsed coupon) may be entered in the security accounts or in the corresponding related receivable accounts. In the latter case, the difference between the acquisition cost and the coupon for the elapsed period is entered in the corresponding security accounts.

Transfers from the category of securities available for sale to the category of trading securities are not allowed.

In the case of the transfer from the category of securities available for sale to the category of securities held to maturity, the net book value of such securities at the transfer date becomes their new purchase cost/price. This transfer can be made in the following cases:

- a change in the intention or capacity of the bank to hold such assets;
- two fiscal years have elapsed since the sale or reclassification of securities held to maturity, of significant amounts.

Securities held to maturity

Securities held to maturity are those securities for which BRD has the firm intention and capacity to keep until maturity. The classification of the securities in this category depends on:

- the conditions and characteristics of the financial asset; and
- the capacity and actual intention of the credit institution to hold such instruments until maturity.



(Amounts in RON unless otherwise specified)

A prior condition for a security to be classified as held to maturity is the assessment of the intention and capacity of the credit institution to hold such instruments until their maturity; this assessment must be made not only upon the initial purchase, but also at the closing of each financial year.

Securities held to maturity are recognized at the purchase time at their purchase price, including the purchase expenses.

They may be transferred to the category of securities available for sale following a change in the intention or capacity of the bank to hold until maturity the instruments in the category of securities held to maturity.

c) Amounts receivable from credit institutions

The amounts receivable from credit institutions represent placements of BRD in current accounts and deposits with other banks, as well as loans extended to credit institutions. Only the amounts that may be withdrawn at any time without prior notice or the amounts for which a due date or a prior notice of 24 hours or one banking day was set are considered as amounts at sight.

d) Amounts receivable from customers

The amounts receivable from customers represent all the receivables, including those related to the factoring operations held over customers other than credit institutions.

The loans extended by BRD by disbursing the funds directly to the borrower are recorded in the balance sheet when such funds are made available to the borrower. Such loans are presented in the balance sheet at their net value less the adjustments for depreciation

The interests receivable (calculated and not yet due) corresponding to the current year are calculated at the date of disbursement of the funds and are recorded in the accounting books on a monthly basis and on the due date of the operations, if the related funds are due during the month, in the "Related amounts receivable" accounts within the account groups, as counterpart of the income accounts.

Provisions are calculated by the bank under the principles established in Regulation of National Bank of Romania no. 3 /2009.

e) Bonds and other fixed-income securities

This item includes bonds and other tradable fixed-income securities, issued by credit institutions or other companies or public bodies, if they were not entered under the asset position "Public bonds and other securities accepted for refinancing at the central bank".

Fixed-income securities are those securities that generate fix or determinable payments and that have a fixed maturity.

To bonds and other fixed-income securities, there are assimilated those securities having interest rate depending on certain specific factors, such as the interest rate on the inter-banking or European market.



(Amounts in RON unless otherwise specified)

The evaluation subsequent to the initial recognition is done depending on the classification established at the acquisition time, i.e. trading securities or securities available for sale.

f) Shares and other variable income securities

This item includes all the shares and other variable income securities that cannot be included in the asset positions "Participating Interests" or "Investments in affiliated undertakings", and that can be entered as trading securities, securities available for sale or securities held to maturity. Variable-income securities are those securities that do not generate fix or determinable payments and that do not have a fixed maturity.

Shares and other variable income securities are evaluated upon the entry in the patrimony at the acquisition cost.

Portfolio securities, such as shares and other variable income securities are deemed long-term investments, being held by BRD for a long period, without the right to interfere in the management of the company the securities of which it holds. After the date of the initial recognition, long term investments are evaluated at the current or going value, determined based on the financial condition of the issuer, the quotation of the security and other factors. For depreciations, value adjustments are made as the difference between the acquisition cost and the current or going value.

g) Derivative instruments

The bank performs transactions with derivative financial instruments, such as: forward, swap and foreign exchange options, as well as interest rate swaps.

The bank performs transactions with derivative financial instruments in order to cover the risks related to fluctuations in the interest rate and foreign exchange rates.

Derivative financial instruments are initially recognized in the balance sheet at their fair value when BRD performs transactions with such derivatives. Following the initial recognition, the derivative financial instruments are evaluated at their fair value, the positive values being recognized as assets, and the negative ones as liabilities, in the profit and loss account.

Derivative instruments are evaluated based on the data available on the market, the interest rates and the swap rates of exchange, the forward exchange contracts. The most used evaluation methods include swap models and forward prices, using the calculation of the current value.

h) Participating Interests

Participating Interests (Equity interests) represent shares and other variable income securities, other than the Investments in affiliated undertakings, held by BRD in the capital of other trading companies, the durable holding of which is deemed useful to the activity of the bank. These interests must meet one of the following conditions:

- a) Represent between 20% and 50% of the voting rights of the shareholders or partners;
- b) Represent less than 20% of the voting rights of the shareholders or partners, but the Bank shall exercise a significant influence (the right to participate, either directly or



(Amounts in RON unless otherwise specified)

indirectly, in the financial and operational policy decisions of the company, without having exclusive or common control over such company).

Equity interests are evaluated at the purchase cost when entering the patrimony.

After recognition, participating interests are evaluated at the current or going value determined depending on the issuer's financial statements or on the quotation of the security and other factors.

For depreciations, adjustments are made, set as the difference between the historical cost and the current or going value.

i) Investments in affiliates

Investments in affiliates include the securities represented by shares and other variable income securities held by BRD in other companies, controlled in an exclusive manner (more than 50% of the voting rights of the shareholders or partners), included or likely to be included by global integration in a consolidated whole.

Investments in affiliated undertakings are evaluated at the acquisition cost when entering the patrimony. After the date of the initial recognition, immobilized securities are evaluated at the current or going value, determined according to the issuer's financial condition, to the quotation of the security and to other factors. For depreciations, adjustments are made, set as the difference between the historical cost and the current or going value.

j) Intangible assets

Intangible assets represent identifiable non-monetary assets, without a material support. They include: goodwill, set-up costs, other intangible assets (acquired computer applications, licences and other acquired rights), down-payments for intangible assets and intangible assets in progress.

BRD considers as goodwill and recognizes as asset any surplus of the acquisition cost above its part in the fair value of the identifiable assets and liabilities, acquired following the acquisition of a company, at the transaction date.

The goodwill resulting from the acquisition of Société Générale Bucharest on December 1, 1999, is linearly amortized over a 10-year period, starting from the acquisition time (December 1999). The Bank chose this policy in order to line up with the policy of the Société Générale Group.

Set-up costs, as well as other intangible assets are entered at the acquisition cost and linearly amortized over a 3-year period.

k) Tangible assets

Tangible assets are assets that:

- are held by the institution to be used in the delivery of services, for administrative purposes or to be rented to third parties, in compliance with the legal provisions specific to credit institutions;

and



(Amounts in RON unless otherwise specified)

- are used for a period longer than one year.

Tangible assets are initially evaluated at the acquisition cost. Subsequent expenses are recognized as a component of the asset under the form of investments made in the tangible assets, provided they result in improving their initial technical parameters and lead to future benefits, additional to those initially estimated.

All the other expenses ensuring the maintenance of the initial parameters are recognized in the profit and loss account.

Durations used in calculating the depreciation:

Type of asset	Years
Constructions	10-40
Computers and equipment	3-6
Furniture	10
Motor vehicles	5

A tangible asset is written-off when assigned or retired, when no other future economic benefit is expected from its further use.

Gains or losses from the transfer or retirement of a tangible asset are determined as the difference between the incomes from the sale of the fixed asset or of its components, and the non-amortized value and they are presented in the profit and loss account.

In case of total or partial destruction of tangible assets, the related receivable or compensatory amounts collected from third parties, as well as the purchase of new assets are distinct operations and recorded as such based on supporting documents.

Thus, the depreciation of the assets is entered at the time it is found, and the collection of the compensations is entered under incomes.

After the initial recognition as assets, for land, buildings and other tangible assets, the institution has adopted the alternative rule of evaluation of tangible assets, which consists in revaluating them at their fair value, based on evaluations made by qualified professionals. Thus, these assets are presented at the revaluated acquisition cost, less the accrued depreciation and any permanent depreciation accrued.

If a fixed asset is revaluated, then all the other assets in its group must be revaluated, except where there is no active market for the said asset.

Value growths are entered as surplus from revaluation, a component of own funds. Value decreases are deducted from the existing revaluation surplus of similar assets. If such a surplus does not exist or is insufficient, the value decreases corresponding to the revaluation are entered directly in the profit and loss account.

The revaluation surplus included in the own funds is directly transferred to other retained earnings when such surplus is realized. It is considered that the entire surplus is realized upon the retirement or the transfer of the asset.

All tangible assets, except for lands, are depreciated according to their useful life.

Starting 2005, from the point of view of useful life, the policy adopted by the bank was to line up the useful life of tangible assets to the policy of the group, in compliance with the normal



(Amounts in RON unless otherwise specified)

service durations established according to the Catalogue on the classification of fixed assets and useful lives of fixed assets in terms of tax.

In terms of depreciation method, it was adopted the maintenance of the linear method in the books and, for tax purposes, it was applied the facility stipulated by the fiscal law in force on the accelerated depreciation of technological equipment, computers and peripherals thereof.

Assets in process are not depreciated before their release.

1) Debts to credit institutions

Debts to credit institutions are all the debts arising from banking transactions, to national or foreign credit institutions, whatever their name.

These debts are presented at the contractual value, updated with the related debts calculated for the current fiscal year.

Repo agreements are sold with a simultaneous commitment contracting to repurchase at a specified future date. Debt continues to be recognized in the balance sheet.

m) Debts to customers

Debts to customers include the amounts owed to the customers, other than credit institutions.

Deposits mean exclusively the deposits that meet the conditions required to this effect by the legal provisions in force.

Interests owed, calculated and not yet due, corresponding to the current year, are calculated since the date of receipt of the funds and are entered in the accounting books on a monthly basis or at the due date of the operations if the related funds must be repaid during the month, in the account "Related debts" within the groups of accounts, as counterpart of the expense accounts.

n) Debts evidenced by securities

This item includes both the deposit certificates that are negotiable securities, and fixed-income bonds issued by BRD.

Bonds are initially recognized at their issuance value, and the issuance expenses are recognized during their entire life, being amortized on a monthly basis. The related debts are entered in the profit and loss account on a monthly basis.

o) Reserves

Reserve categories:

- Legal reserves;
- Statutory or contractual reserves;
- Reserves for banking risks;
- Revaluation reserves;
- Other.

Legal reserves are set-up from the profit of the bank, on an annual basis, within the quotas and limits set by the law. They can be used only in compliance with the law.



(Amounts in RON unless otherwise specified)

Statutory or contractual reserves are made from the net profit, according to the provisions of the memorandum of association.

The reserves for the banking risks include the general reserve for the credit risk (created by the end of the fiscal year 2003) and the reserve for general banking risks (created in the period 2004 - 2006). They may be used for the purposes stipulated by the legal provisions.

Revaluation reserves are made from the differences arising from the revaluation of tangible assets and cannot be distributed.

Other reserves are created in compliance with the legal provisions or with the decisions of the general meeting of the shareholders, according to the legal provisions.

The amounts registered in the balance carried forward, representing the surplus from revaluation reserves, are taxed when they change destination. Also, a tax is levied on the value of the amortisation of the surplus from revaluation used to cover subsequent depreciations.

For the scheme to grant by the parent free shares, the bank records the amounts in reserve.

p) Provisions

A provision is recognised when there is a present obligation arising from previous events and when it is probable that an outflow of resources embodying a future economic benefit is required to settle the obligation, and when a reliable estimate can be made with respect to the amount of the obligation. This obligation must be:

- legal or contractual – arising from a contract, from the legislation or from another effect of the law;

01

- constructive – arising from previously-set practices, from the bank policy or from inducing the partners to believe that the bank will honour its responsibilities.

The provisions for future losses from operations are not recognised.

Periodically, on the date of creation of the provisions, as well as when they lose their object, provisions are analysed and regularised.

q) Recognition of incomes and expenses

Incomes are recognized in the profit and loss account when there has been an increase of the future economic benefits, other than those resulting from the shareholders' contributions, corresponding to the increase of an asset or to the diminution of a liability, and this increase can be assessed in a credible manner.

Incomes from interests are calculated for all the interest-bearing assets recognised in the balance sheet.

Recognising the incomes from the commissions for the financial services delivered by the bank depends on their economic nature.

The accounting treatment applicable to the commissions for the financial services is set depending on the classification of the respective commissions, as follows:

- The commissions that are an integrant part of the actual interest rate of a financial instrument, collected in advance and recognised as an adjustment of the incomes from interests, by means of the linear method, throughout the life of the respective financial instrument;



(Amounts in RON unless otherwise specified)

- The commissions gained as and when the services are delivered, but collected in advance, and which are to be recognised in the income account as and when such services are delivered or during the commitment period;
- The commissions gained upon the fulfilment of a main contractual obligation are recognised as income when the service is delivered.

Expenses are recognised in the profit and loss account when there has been a reduction of the future economic benefits, on account of the diminution of an asset or of the increase of a liability, and such reduction can be assessed in a credible manner.

r) Employee benefits

Short-term benefits

Short-term benefits include allowances, salaries, premiums, contributions to social securities. Short-term benefits are recognised as expenses as and when the services are delivered.

Social insurance

The bank contributes to the private pension fund created by BRD Fond de Pensii for the employees who sign the subscription contract therewith, and recognized this contribution in the expenses accounts for personnel-related social security, where the Collective Employment Agreement stipulates such costs.

Post-employment benefits

BRD pays, at the time of retiring of its personnel, post-employment benefits set according to the Collective Employment Agreement, the amounts being estimated by the "projected unit credit actuarial valuation method", and recognized in the profit and loss account based on the accrual principle. The surplus or deficit arising from changes in the discount rate and from other actuarial assumptions is recognised as income or expense over the expected average remaining working lives of the employees that participate in the plan.

s) Conversion of balances expressed in foreign currency

Transactions in foreign currency are entered at the rate of exchange at the transaction date. At the balance-sheet date, monetary assets and liabilities denominated in foreign currency are converted by means of the NBR official rate of exchange for the respective day, except for the assets in foreign currencies registered as long-term investments, which are converted in lei at the rate of exchange in force at the date of their purchase.

The exchange gaps originating in the settlement of the transactions at rates different from those at the transaction date, as well as the exchange gaps not realized corresponding to the monetary assets and liabilities denominated in other currencies are recognized in the profit and loss account, during the period.

t) Taxation

Current tax refers to the due profit tax computed according to the Romanian fiscal regulations and recorded in the period it refers to.



(Amounts in RON unless otherwise specified)

u) Off-balance sheet contingent liabilities

Contingent liabilities are not recognized in the balance sheet. They are disclosed in the notes, unless when the possibility of an outflow of resources embodying economic benefits is remote.

v) Off-balance sheet commitments

This item includes all the irrevocable commitments that could generate a risk. Commitments are not recognized in the balance sheet, but are disclosed in the notes if an inflow of economic benefits is probable to occur.

w) Analysis of the cash for cash-flow calculation purposes

In order to calculate the cash-flows, the cash and cash equivalents consist of: cash, cheques and traveller's cheques, accounts with NBR and current accounts and deposits with banks with maturity up to 3 months, except for collateral deposits and the minimum legal reserve.

x) Affiliated persons

Persons are deemed affiliated to the bank when one of the parties, by a deed of property, contractual rights, family relations or equivalents has the possibility to directly or indirectly control the other party. Affiliated parties also include persons who are mainly owners, managers and members of the Board of Directors of BRD and members of their families.

y) Reclassifications

Where the values corresponding to the current fiscal year and to the previous fiscal year, recorded in the balance sheet and in the profit and loss account, are not comparable, the values of the previous year are reclassified accordingly so as to ensure comparability.

z) Subsequent events

Post-balance sheet events providing additional information on the BRD position at the balance sheet date (adjusting events), are presented in the financial statements. Events following the balance sheet date that are not adjusting events are disclosed in the notes, when significant.



(Amounts in RON unless otherwise specified)

Note 2: Information on certain balance sheet items:

Items making up the balance sheet asset

2.1. Cash, current accounts with the central bank

The cash on hand and in the accounts with NBR has the following structure:

	December 31', 2010	December 31', 2011
Accounts with the Central Bank	9,426,392,612	8,740,315,608
Cash in hand	611,547,481	662,171,220
Total	10,037,940,093	9,402,486,828

The National Bank of Romania requires banks to maintain reserves calculated according to specific regulations ("minimum legal reserve"), as a percentage of the total deposits, other borrowed funds and transit amounts. NBR calculates and pays interest to banks on these reserves.

During 2011, the required minimum legal reserve for EUR decreased, from 25% in the period January – April, to 20% in the period April – December. The required minimum legal reserve for lei has remained constant - 15%. During 2010, the required minimum legal reserve was constant - 15% for lei and 25% for euro.

In 2011, the interest rate computed by the National Bank of Romania for the minimum legal reserve varied for foreign currency between 0.69% and 0.88%, and for lei between 1.29% and 1.86%. During 2010, interest rate for minimum reserves computed by the National Bank of Romania recorded a downward trend, from 2.89% to 1.56% for lei and from 1.27% to 0.88% for the euro.

2.2. Public bonds and other securities accepted for refinancing at the central bank

The structure of the securities portfolio is the following:

	December 31', 2010	December 31', 2011
Treasury bonds available for sale	3,868,957,612	4,579,219,583
Treasury bonds held for trading	0	213,056,809
Impairment of treasury bond available for sale		
	(7,493,835)	(11,000,217)
Total	3,861,463,777	4,781,276,175

As at December 31, 2011, the positive differences between fair value and acquisition cost of the available for sale bonds amounted 129,829,453 equiv. RON. These differences are not accounted for.



(Amounts in RON unless otherwise specified)

Favourable difference between fair value and acquisition value of the bonds held for trading is 2,948,937 equiv. RON.

As at December 31, 2011, the bank holds in its portfolio EUR bonds bearing fixed interest rate with maturity at 3 and 4 years. Bank is exposed to changes in fair value of bonds due to market interest rate change.

To cover the interest rate risk (due to change the fair value of fixed-rate bonds), bank concluded interest rate swap transactions. The amount of the hedged items is 280 million EUR. In this regard:

- When the market interest rate increases, the fair value of bonds decreases, while increasing the value of the swap operation;
- When the market interest rate decreases, the fair value of bonds increases, while reducing the value of the swap operation.

In the swap operation, the bank will pay a fixed interest rate and will receive a variable rate. In accounting, these operations are reflected like hedge accounting.

2.3. Amounts receivable from credit institutions

The bank's placements in loans and deposits at term and on demand with the credit institutions are presented below:

a. on demand

	December 31', 2010	December 31', 2011
Amounts receivable from banks	73,401,129	185,084,134
Demand deposits with banks	28,668,102	75,928,899
NBR Repo on demand		6,691,411
Correspondent account with banks	79,983,015	50,182,571
Total	<u>182,052,246</u>	<u>317,887,015</u>
b. at term		
	December 31', 2010	December 31', 2011
Term loans to credit institutions	1,273,093,222	2 198,862,998
Term deposits with credit institutions	238,000,000	424,438,650
Term NBR Repo	(53,649,297
Total	1,511,093,222	676,950,945

The variation in term loans to credit institutions is mainly due to the 250 million EUR loan to the Ministry of Finance, which reached maturity and was fully reimbured in July 2011. The outstanding deposits as at December 31, 2011 are free from burdens.



(Amounts in RON unless otherwise specified)

2.4. The amounts receivable by the bank from the customers have the following structure:

	December 31', 2010	December 31', 2011
Current loans to customers	29,506,272,645	29,924,346,916
Overdue and doubtful loans	2,299,296,609	2,790,952,692
Commercial receivables	259,205,681	595,166,036
Repo	0	168,929,849
Collectible amounts	5,087,262	14,591,694
Adjustments	(2,314,773,295)	(3,047,381,853)
Total	29,755,088,902	30,446,605,334

Under customer operations, outstanding syndicated loans as at December 31, 2011 represent a total of RON 1,263,976,825 equiv. lei. As at December 31, 2010, the outstanding amount for syndicated loans was 1,918,481,845 equiv. RON.

The increase in provisions as of 31 December 2011 compared to 31 December 2010 is explained by the fact that during 2011 the Bank has performed revaluations of certain types of its collateral portfolio which revealed depreciation in value of collaterals.

For adjustments variation during 2011 see note 2.8.

2.5. Bonds and other fixed-income securities:

	December 31', 2010	December 3	1', 2011
Timisoara municipal Bonds		0	95,583,118
Total		<u>0</u> _	95,583,118

As at December 31, 2011, BRD has in portfolio the municipal bonds issued by the Municipality of Timisoara worthing 95,583,118 RON:

- Due date: 03/28/2028;

- Interest rate: ROBOR 6M + 0.39%.

2.6. Participating Interests*

	December 31', 2010	December 31', 2011
Mobiasbanca	29,017,185	29,017,185
BRD Fond de Pensii	14,690,200	14,690,200
BRD Asigurari de Viata	13,532,085	13,532,085
ALD Automotive	11,871,512	11,871,512
F.G.C.R	1,008,983	1,008,983
Biroul de Credit	779,184	779,184
Sogeprom	40,000	0
Total	70,939,149	70,899,149

^{*)} The participation rates are presented in Note 14.



(Amounts in RON unless otherwise specified)

2.7. Investments in affiliated undertakings

	December 31', 2010	December 31', 2011
BRD Finance	53,018,588	53,018,588
BRD Sogelease SRL	8,998,000	8,998,000
BRD Asset Management	2,321,168	4,321,168
BRD/SG Corporate Finance SRL	364,011	364,011
BRD Securities SA	1,912,705	0
Total	66,614,472	66,701,767

In 2009, the shareholders decided in favour of BRD Securities voluntary dissolution, liquidation and removal of company. The liquidation action was finalized during 2011. The securities of the portfolio activity are presented in detail in **note 4**.

2.8. Other assets

	December 31', 2010	December 31', 2011
Derivative financial instruments	92,153,715	103,421,601
Corporate tax	22,552,488	79,870,638
Guarantees deposits	3,077,508	58,898,326
Debtors	72,848,851	58,343,046
Other receivables	14,584,794	46,453,167
Stocks and assimilated	1,069,677	1,060,751
Adjustments for debtors	(14,955,548)	(18,231,543)
Total	<u>191,331,485</u>	329,815,986

Position "Derivatives" include: forward exchange rate, exchange rate swaps, interest rate swaps and options exchange.

The amount of RON 103,421,601 includes gains from the revaluation of foreign exchange derivative transactions and currency swap contracts on interest rate.

Variation for impairment of loans, interest and other receivables during 2011:

Variation					D. I.
	Balance as at January 1st	additions	decreases	Exchange differences	Balance as at December 31', 2011
Adjustments for impairment of loans	(2,314,773,295)	(3,077,388,389)	2,366,313,939	(21,534,108)	(3,047,381,853)
Adjustments for accrued receivables	(470,311,899)	(466,483,571)	214,193,419	(3,532,470)	(726,134,521)
Adjustment for debtors and other receivables	(53,678,016)	(37,300,830)	31,816,834	(66,568)	(59,228,580)

Note: the table is correlated with adjustments in note 2.4 and 2.9.



(Amounts in RON unless otherwise specified)

2.9. Prepaid expenses and other accruals

	December 31', 2010	December 31', 2011
Receivables related to extended loans	150,612,945	141,866,370
Overdue and doubtful receivables	499,763,879	752,996,552
Prepaid expenses	70,502,754	56,306,477
Receivable income	78,850,448	81,094,668
Receivables related to accounts with banks		
(NBR included)	2,130,581	1,714,675
Other receivables	79,098,654	122,749,782
	(470,311,899)	(726,134,521)
Adjustments for accrued receivables		
	(38,722,468)	(40,997,038)
Adjustments for other receivables		
Total	<u>371,924,894</u>	389,596,965

For adjustments variation during 2011 see note 2.8.

Items making up the balance sheet liabilities

2.10. Debts to credit institutions:

a) debts on demand:

	December 31', 2010	December 31', 2011
Bank deposits on demand	433,093,800	404,700,000
Other due amounts	121,211,864	173,979,982
Bank current accounts (loro)	53,683,758	117,072,053
Total	607,989,422	695,752,035

b) term debts:

	D 1 211 2010	D 1 211 2011
	December 31', 2010	December 31', 2011
Financial loans from banks	8,469,482,216	6,705,212,250
Deposits attracted from other financial	-	
banking institutions	1,127,184,351	2,856,527,200
NBR repo	0	494,379,990
Collateral deposits	214,252,730	215,985,000
Total	9,810,919,297	10,272,104,440



(Amounts in RON unless otherwise specified)

2.11. Debts to customers:

	December 31', 2010	December 31', 2011
Term deposits	15,293,018,046	16,468,735,458
Current accounts and deposits on demand of		
customers	13,308,853,730	12,466,991,508
Collateral deposits	881,468,450	986,022,490
Other loans, leasing, factoring, cards	141,628,032	156,179,305
Total	29,624,968,258	30,077,928,761

2.12. Leasing debts

As at December 31, 2011, the Bank recorded the following debts on the financial leasing contracts:

	December 31', 2010	December 31', 2011
Maturity under 1 year	7,466,123	9,094,918
Maturity between 1 and 5 years	25,760,512	20,829,569
Maturity over 5 years	29,708,291	25,954,488
	62,934,926	55,878,975
Interest on financial leasing contracts	9,331,208	8,667,214
Net debt in financial leasing	<u>53,603,718</u>	<u>47,211,762</u>
Maturity under 1 year	6,732,104	6,915,653
Maturity between 1 and 5 years	19,716,803	15,953,000
Maturity over 5 years	27,154,811	24,343,108
	<u>53,603,718</u>	47,211,762

The net debt from financial leasing represents:

- ➤ The contract signed with BRD Sogelease in March 2003, concerning floors 8 to 11 of the building located 1-7 Ion Mihalache Bd., 1st district, Bucharest. This contract was signed for a 10-year period, the total value being of EUR 15,460,769.
- ➤ The contract signed with BRD Sogelease in May 2008, the object of which is represented by the Computer Centre Berceni. The contract was signed for a 10-year period, its initial value being of EUR 16,112,392. Subsequently, the contractual value was recalculated based on the updated interest, which resulted as at 31.12.2011 into a value of EUR 13,700,481.



(Amounts in RON unless otherwise specified)

2.13 Other liabilities

	December 31', 2010	December 31', 2011
Derivative financial instruments	91,639,133	141,308,689
Tax due	0	96,737,727
Sundry debtors	92,470,187	54,383,836
Other amounts due to the state budget, local budgets and special funds	27,981,140	29,992,983
Contributions to social security and social insurance	21,304,819	19,834,235
Intrabanking settlements	3,645,091	5,450,872
Other debts	382,032,933	198,259,966
Total	619,073,303	545,968,308

As at December 31, 2011, the "Other liabilities" position includes "other deposits from received guarantees" and customer accounts for securities transactions.

Position "Derivatives" include: forward exchange rate, exchange rate swaps, interest rate swaps (hedging instrument included) and options exchange.

The amount of RON 141,308,689 includes gains from the revaluation of foreign exchange derivative transactions and currency swap contracts on interest rate.

2.14 Deferred income and other incurred debts

	December 31', 2010	December 31', 2011
Deferred income	266,728,744	227,375,571
Accrued interest to customers	86,847,273	102,219,502
Derivative financial instruments	15,973,633	19,395,067
Accrued interest on subordinated loans	7,258,630	10,221,430
Committed amounts	10,503,536	9,010,538
Accrued interest on financial leasing	1,908,788	1,783,316
Accrued interest on NBR	0	411,984
Interests on bonds	3,121,233	0
Total	392,341,837	370,417,408

The "Deferred income" position includes the incomes from credit commissions, which are allocated throughout the life of the credit.



(Amounts in RON unless otherwise specified)

2.15 Subordinated loans

The bank signed with Société Générale (the parent company) two contracts on the extension of subordinated loans:

a) Subordinated loan:

• Value: EUR 100,000,000

• Interest rate: EURIBOR 6M+0.5;

• Due date: 06.07.2015;

b) Subordinated loan:

• Value: EUR 100,000,000

• Interest rate: EURIBOR 6M+0.99;

• Due date: 31.07.2013.

The loans will be repaid on the due date. The lender cannot request prepayment.

2.16 Reserves

This item includes the legal reserves, the reserve for banking risks (the reserve for the credit risk and the reserve for general banking risks) and other reserves.

In 2011, the revaluation surplus transferred to retained earnings due to derecognising of assets was RON 1,473,705.

During the year the parent company decided to award in 2015 40 free shares to group employees. Free assignment is conditioned by fulfilment of ROE target group (> = 10%) as well as qualitative factors of customer satisfaction.

The Bank accounted as reserves the benefits provided to employees in the form of equity. As at December 31, 2011, the value of these reserves is 7,096,162 RON, up with RON 6,024,539 compared to December 31, 2010.

2.17 Dividends

According to the provisions of Order 13, paragraph 301, the dividends distributed to the shareholders, proposed or declared after the date of the balance sheet, are not recognised as debt at the date of the balance sheet. The amounts representing dividends are entered in the balance brought forward and, after the approval of this destination by the General meeting of the Shareholders, they will be entered in the corresponding debt accounts.



(Amounts in RON unless otherwise specified)

Note 3: Statement of receivables and debts

	Balance as at	Period to maturity			
	December 31, 2010	D ≤3 months	3 months <d ≤1year</d 	1 year <d 5<br="" ≤="">years</d>	D > 5 years
0	1	2	3	4	5
RECEIVABLES					
Term receivables from credit institutions	1,511,093,222	238,000,000	1,071,200,000	91,470,000	110,423,222
Receivables from customers	29,755,088,902	3,945,073,667	6,925,311,492	9,837,413,045	9,047,290,698
DEBTS					
Term debts to credit institutions	9,810,919,297	2,198,397,081	6,586,349,714	790,508,502	235,664,000
Customer deposits	19,271,514,899	16,738,121,949	1,592,090,861	854,997,418	86,304,671
Other debts to customers	10,353,453,359	10,271,049,598	50,059,086	9,396,805	22,947,870
Debts made by other securities	735,000,000	-	735,000,000	-	-

	Balance as at Period to maturit				
	December 31, 2011	D ≤3 months	3 months <d≤1year< th=""><th>1 year <d ≤<br="">5 years</d></th><th>D > 5 years</th></d≤1year<>	1 year <d ≤<br="">5 years</d>	D > 5 years
0	1	2	3	4	5
RECEIVABLES					
Term receivables from credit institutions	676,950,945	494,010,945	-	182,940,000	-
Receivables from customers	30,446,605,334	7,075,066,026	6,194,921,941	9,171,038,292	8,005,579,075
DEBTS					
Term debts to credit institutions	10,272,104,440	3,782,877,190	5,313,231,000	1,068,003,750	107,992,500
Customer deposits	20,348,472,286	17,070,804,310	2,259,401,912	851,569,103	166,696,961
Other debts to customers	9,729,456,475	9,657,622,858	47,524,750	20,307,057	4,001,810
Debts made by other securities	-	-	-	-	-



(Amounts in RON unless otherwise specified)

Note 4: Information on the securities portfolio

The securities portfolio is made up of:

	December 31', 2010	December 31', 2011
1. Long-term investments		
VISA INC	872,552	872,552
FRGCIP	803,200	
Transfond SA	342,917	
Depozitarul Central SA	58,489	
Victoria Business Center	45,758	
Casa de Compensare Bucuresti	17,518	17,518
Casa Romana de Compensatie	21,000	21,000
SG European Business Service	4,300	4,300
Fondul de compensare a investitorilor	1,500	1,500
BRM	1,085	1,085
Krupp Bilstein Compa	2,700	0
total long-term investments	2,171,019	6,240,900
2. Short-term investments		
Diverso ER	18,066,549	18,066,549
Actiuni ER	12,000,000	12,000,000
Simfonia	9,439,023	11,382,045
Concerto	9,080,500	9,080,500
Actiuni Index ER	2,179,374	2,179,374
total short-term investments	50,765,446	52,708,468
Total	<u>52,936,465</u>	58,949,368

The fund units of Simfonia, Concerto, Diverso Europa Regional and Actiuni Europa Regional are entered in the books as securities available for sale at the purchase price, as the purchase price is smaller than the market value.

According to its by-laws, the Simfonia Fund does not invest in shares or other unstable financial instruments. In compliance with the investment policy of the Fund, at least 70% of its placements represent financial instruments with a low risk level (cash, bank deposits, deposit certificates, bonds issued by the central and local administration).

The Concerto Fund has a balanced placement strategy, its assets being invested in different types of instruments: money instruments (deposits and deposit certificates, public bonds etc.), bonds (governmental, municipal and corporate) and shares listed on the Bucharest Stock Exchange.



(Amounts in RON unless otherwise specified)

The objective of the open-end investment funds Diverso Europa Regional and Actiuni Europa Regional is to seek an active capitalization of the collected resources and, to this end, the assets of the funds may be invested, among others, on the monetary markets, the bond markets and the share markets in Romania and Eastern and Central Europe.

Regional Europe Index Fund's objective is looking for a valuation of the assets collected resources through various financial markets investments and a diversified portfolio of investments in the Romanian market and the markets of Poland, Hungary and the Czech Republic.

For this purpose the Fund will pursue investment of assets in proportion of 75% in shares of companies that goes into a mix of indicators based on 50% BET-XT, 20% WIG-20, 10% Budapest SE Index and 20% Prague SE Index. In order to improve short-term liquidity, the fund will make investments in money markets instruments too.

The funds' investments are managed by BRD Asset Management, a management company authorized by NSC, in which BRD-Groupe Société Générale holds 99.95%.

Note 5: Fixed assets

The goodwill resulting from the acquisition on December 1, 1999, of Société Générale Bucharest is entered in the books at the historical cost and fully amortized until 31.12.2009.

Tangible assets are entered in the books at the fair value deemed the market value for current use. Management has estimated no significant differences between the accounting and market value at 31.12.2011.

In 2009, BRD proceeded to revaluate the tangible assets such as existing buildings and land at the fair value. The revaluation was done by an independent evaluator.

In order to determine the market value, the evaluator used the following methods: the market comparison method, the income capitalization method, the cost method.

<u>The market comparison method</u> is based on the direct comparison of the revaluation property with other comparable properties that have been recently sold or put out for sale. This method was used in revaluating the residential land and premises, for which the comparable data were extracted from the existing market information.

<u>The income capitalization method</u> is based on the income generated by a property when rented, at a set occupancy rate, based on a capitalization rate that reflects the market standards and the investors' interest in properties of the kind.

<u>The cost method</u>: The net replacement cost is based on estimating the market value for the current use of the land, plus the gross cost for replacing the developments of the land and related buildings, minus the allocation (in terms of value) for the physical deterioration and any relevant forms of depreciation.

At the revaluation date, the accrued amortization was eliminated from the gross accounting value of buildings.



(Amounts in RON unless otherwise specified)

The difference between the value resulting from revaluation and the book value net of the accumulated amortization is presented in the balance sheet as the revaluation reserve, as a distinct-sub-item in the own equity items.

The assets for which an increase followed from the revaluation, as compared to the net book value, were treated as follows:

- The increase of the revaluation reserve presented in the own equity items, if there was no prior decrease recognised as asset-related expense;
- An income that would set off the expense against the decrease previously recognised for the respective asset. This income is presented in the profit and loss account under item 090 "Corrections of the value of tangible and intangible assets".

The assets for which a decrease of the net book value followed from the revaluation were treated as follows:

- As an expense with the entire depreciation value, when no revaluation surplus is recorded in the revaluation reserve. This expense is presented in the profit and loss account under item 090 "Corrections of the value of tangible and intangible assets".
 - As a decrease of the revaluation reserve presented in the own equity item, with the minimum between the value of such reserve and the value of the decrease, and the uncovered difference is registered as expense.

The fiscal treatment of revaluation reserves:

According to the Fiscal Code, the book value and tax basis as at 31.12.2003 included the revaluation reserves resulted from the revaluations made by the said date.

The revaluation reserves corresponding to the revaluations made after 01.01.2004 were not included in the tax basis until 01.01.2007. Starting with 01.01.2007, the revaluation reserves have been included both in the book value and in the tax basis, their amortization being considered as deductible expense.

As of 01.05.2009, the revaluation reserves corresponding to the revaluations made after 01.01.2004, deducted by means of the amortization, as well as of the amount remained not amortized upon retirement, have been included in the calculation of the profit tax as taxable incomes.

The revaluation surplus is deemed realized upon the retirement of the revaluated fixed assets. For the revaluation reserves corresponding to the revaluations made after 1.01.2004, deducted before 01.05.2009, as well as for those corresponding to the revaluations performed before 01.01.2004, taxation will be done when there occurs a change in the destination of the revaluation surplus realized.



(Amounts in RON unless otherwise specified)

Assets	Gross value			Depreciation				
	Balance as at January 1st, 2011	Increases	Decreases	Balance as at December 31', 2011	Balance as at January 1st, 2011	Depreciation recorded in 2011	Decreases	Balance as at December 31', 2011
INTANGIBLE ASSETS	241,014,611	36,734,724	16,221,320	261,528,015	151,366,557	25,270,505	307	176,636,755
Goodwill	45,033,322	0	0	45,033,322	45,033,322	0	0	45,033,322
Other intangible assets	182,924,956	20,204,321	13,581	203,115,696	106,333,235	25,270,505	307	131,603,433
Intangible assets in progress	13,056,333	16,530,403	16,207,739	13,378,997	0	0	0	0
TANGIBLE ASSETS	1,830,250,171	314,634,839	185,774,232	1,959,110,778	527,163,899	174,680,681	48,799,701	653,044,879
Land	63,011,909	5,143,945	0	68,155,854	0	0	0	0
Buildings	1,040,338,896	60,217,785	1,968,098	1,098,588,583	117,309,963	47,048,554	523,705	163,834,812
Technological equipment (machines, tools and work installations)	120,617,040	9,551,069	3,355,784	126,812,325	73,764,762	19,058,497	2,563,181	90,260,078
Measurement, control and adjustment devices	213,417,599	33,817,575	33,576,963	213,658,211	173,227,200	28,316,855	32,315,207	169,228,848
Means of transportation	21,008,314	926,489	5,634	21,929,169	16,342,579	2,069,554	7,780,242	10,631,891
Furniture, office equipment, equipment for the protection of human and material values and other tangible assets	287,961,408	81,320,744	18,869,156	350,412,996	146,519,395	78,187,221	5,617,366	219,089,250
Tangible assets in progress	83,895,005	123,657,232	127,998,597	79,553,640	0	0	0	0
LONG-TERM INVESTMENTS	139,724,640	6,072,581	1,955,405	143,841,816	0	0	0	0
Bonds and other fixed-income securities	0	0	0	0	0	0	0	0
Shares and other variable-income securities	2,171,019	4,072,581	2,700	6,240,900	0	0	0	0
Participating interests	70,939,149	0	40,000	70,899,149	0	0	0	0
Investments in affiliated undertakings	66,614,472	2,000,000	1,912,705	66,701,767	0	0	0	0
TOTAL FIXED ASSETS	2,210,989,422	357,442,144	203,950,957	2,364,480,609	678,530,456	199,951,186	48,800,008	829,681,634



(Amounts in RON unless otherwise specified)

Note 6: Own shares and issued bonds

Shares

- ➤ The Bank's share capital as at December 31, 2011: RON 696,901,518;
- Nominal value of the BRD share: RON 1;
- Number of shares: 696,901,518.

Changes in the share capital

No	Prior level of the share capital / endowment capital	Amount requested for the increase of the share capital	Level of the share capital / endowment capital after capital increase	Observations
1	500,000	200,000	700,000	Decision of the Foreign Investors Council no. 7 / 21.05.1991
2	700,000	1,400,000	2,100,000	Decision of the Foreign Investors Council no. 23 / 13.11.1992
3	2,100,000	2,552,000	4,652,000	Decision of the General Meeting of the Shareholders no.6/18.03.1994
4	4,652,000	2,685,275	7,337,275	Decision of the General Meeting of the Shareholders no.24/29.12.1994
5	7,337,275	5,489,850	12,827,125	Decision of the General Meeting of the Shareholders no.47/24.01.1997 Hot AGA nr.49/30.05.1997
6	12,827,125	1,592,750	14,419,875	Hot AGA nr.54/24.02.1998
7	14,419,875	8,182,875	22,602,750	Decision of the General Meeting of the Shareholders no.59/24.07.1998
8	22,602,750	17,586,375	40,189,125	Decision of the General Meeting of the Shareholders no.60/04.08.1998
9	40,189,125	361,875	40,551,000	Decision of the General Meeting of the Shareholders no.63/12.11.1998 Legal base: Government ordinance no.48/1998 modified by Government ordinance no.99/1998
10	40,551,000	8,110,200	48,661,200	Decision of the General Meeting of the Shareholders no.67/6.01.1999
11	48,661,200	125,564,135	174,225,335	Decision of the General Meeting of the Shareholders no.74/20.12.1999
12	174,225,335	174,225,335	348,450,670	Decision of the General Meeting of the Shareholders no. 82/4.04.2002
13	348,450,670	69,690,134	418,140,804	Decision of the General Meeting of the Shareholders no.84 / 17.12.2002
14	418,140,804	278,760,536	696,901,340	Decision of the General Meeting of the Shareholders no.92 / 29.04.2005
15	696,901,340	178	696,901,518	Decision of the General Meeting of the Shareholders no.92/29.04.2005 Decision of the Board of Directors no.190/ 13.06.2005



(Amounts in RON unless otherwise specified)

Note 7: Profit allocation

Profit allocation proposal:

	December 31', 2010	December 31', 2011
Profit to be distributed	500,589,835	465,265,368
Legal reserves	0	0
Statutory or contractual reserves	0	0
Reserve for banking risks	0	0
Reserve for the fund of general banking risks	0	0
Mutual aid reserve	0	0
Mutual guarantee reserve	0	0
Other reserves	0	0
Maturity under 1 year	0	0
Dividends	0	0
Cover of the accounting loss of the previous	0	0
Other distributions	0	0
Non-distributed profit	500,589,835	465,265,368

For 2011, the proposal for the allocation of the profit amounting to RON 465,265,368 is:

Dividends to shareholders: RON 116,316,342
 Balance carried forward: RON 348,949,026

Note 8: Provisions for risks and charges

Name of provision	Balance as at January 1st	Transfers	Transfers from the	Balance as at December 31', 2011
		to the account	account	
0	1	2	3	4
Provisions for pensions and similar obligations	39,100,728	9,955,962	798,385	48,258,305
Provision for profit sharing				
for employees	44,800,000	38,400,000	44,800,000	38,400,000
Other provisions	2,061,476	5,963,003	131,085	7,893,394
Total	85,962,204	54,318,965	45,729,470	94,551,699

The opening balance contain RON equivalent amounts based on exchange rate from the date of financial statements (as at December 31th, 2011 1EUR = 4.3197RON compared to 1EUR= 4.2848RON as at December 31th, 2010).

In 2011, there were set up provisions for the facilities extended to personnel of 9,955,962 RON. In 2010, the provisions set up were 8,861,175 RON.



(Amounts in RON unless otherwise specified)

Note 9: INFORMATION REGARDING CERTAIN ITEMS IN THE PROFIT AND LOSS ACCOUNT

9.1. Interest income and similar income

	December 31', 2010	December 31', 2011
Interest income from customer operations	3,249,147,862	2,999,503,310
Interest income from securities	108,088,881	271,578,494
Income assimilated to interest, from off-balance		
sheet and derivatives operations	113,105,769	96,824,683
Interest income from NBR	122,823,643	90,474,284
Interest income from treasury and interbank		
operations	83,196,839	84,108,756
Total	3,676,362,994	3,542,489,527
9.2 Interest expense and similar expens	ses	
•	December 31', 2010	December 31', 2011
Interest expense for customer operations	1,088,283,840	973,440,289
Interest expenses for treasury and interbank		
operations	137,321,980	182,000,902
Interest expense for securities	60,114,935	54,799,165
Interest expense for off-balance sheet and derivative		
operations	39,390,282	33,904,337
Interest expense on subordinated loans	15,270,546	19,406,177
Total	<u>1,340,381,583</u>	1,263,550,870
9.3 Commission income		
	December 31', 2010	December 31', 2011
Commission income from financial services delivered	390,965,524	400,942,957
Commission income from customer operations	316,484,920	330,975,923
Commission income from treasury and interbank		
operations	50,137,559	55,731,690
Commission income from operations with		
derivatives	1,355,550	5,399,389
Commission income from security operations	3,694,267	4,469,367
Total	762,637,820	797,519,326



(Amounts in RON unless otherwise specified)

9.4. Commission expenses

	December 31', 2010	December 31', 2011
Commission expense for treasury and interbank operations	94,451,476	107,066,064
Commission expense for financial services delivered	7,160,809	7,271,423
Commission expense for customer operations Commission expense for securities operations	3,205,290 290,563	4,683,033 925,614
Total	105,108,138	119,946,134

9.5. Net profit or loss from financial operations:

This item includes:

- Net income from transactions with securities other than financial assets and adjustments and reversal adjustments of the value of these securities;
- -Net income from foreign exchange operations;
- -Net income from other sale purchase operations with financial instruments.

	December 31', 2010	December 31', 2011
Gains from foreign exchange operations	7,392,401,933	9,628,743,467
Losses from foreign exchange operations	7,079,217,708	9,395,698,484
Profit from foreign exchange operations	313,184,225	233,044,983
Income from securities operations	473,172,026	354,857,902
Expenses with securities operations	330,593,306	336,058,054
Profit from securities operations	142,578,720	18,799,848
Gains from operations with derivatives	3,919,362,943	4,418,671,934
Losses from operations with derivatives	3,828,309,164	4,336,895,189
Profit from operations with derivatives	91,053,779	81,776,745
Total	<u>546,816,724</u>	333,621,576



(Amounts in RON unless otherwise specified)

9.6 Other operating incomes

	December 31', 2010	December 31', 2011
Income from insurance intermediation		
operations	40,914,916	39,659,789
Income from services to customers	11,078,223	25,400,491
Invoices costs	16,609,399	13,898,762
Revenues from promotion services and support trade		
Visa/Mastercard	2,798,051	3,643,704
Income from rents	3,228,869	3,197,613
Income from assignment and decommissioning		
of fixed assets	5,810,194	1,687,331
Income from professional training centres	1,121,671	1,407,433
Income from commissions for financial services		
leasing	1,027,551	1,192,919
Other operating income	9,402,108	15,019,370
Total	91,990,982	105,107,412

9.7 Other operating expenses

	December 31', 2010	December 31', 2011
Expenses with operational lease	148,190,436	148,522,605
Contribution to the bank deposits guarantee fund	38,286,841	68,089,937
Expenses with other taxes, charges and related		
payments	20,400,611	25,127,312
Sponsorship	5,861,476	7,532,731
World employee stock ownership plan	1,907,261	3,551,221
Losses from assignment and decommissioning		
of fixed assets	5,298,318	2,406,099
Damages, fines, penalties	811,274	1,103,333
Annulled commissions and interests	572,329	1,044,548
Other operating expenses	9,028,824	3,632,130
Total	230,357,370	261,009,916



(Amounts in RON unless otherwise specified)

9.8. Other administrative expenses

	December 31', 2010	December 31', 2011
Maintenance and utilities	103,486,660	98,508,772
Security	55,893,433	56,937,972
Other works and services provided by third		
parties	48,893,236	56,082,869
Post and telecommunications	52,464,511	52,073,199
Services invoiced SG	41,644,082	45,204,157
Materials	44,433,917	41,622,352
Protocol and adverstising	37,806,842	34,778,140
Maintenance of computer programs and data		
access	31,339,878	33,422,755
Insurance premiums	13,688,332	29,780,324
Travels, secondments and transfers	22,061,718	26,524,003
Consulting	24,735,118	19,371,440
RCI Leasing commissions	10,245,779	10,443,627
Royalties	1,204,771	1,256,572
Total	487,898,277	506,006,182

Other information:

- a) The auditor expenses for 2011 amount to RON 1,260,595 and represent the payment of the audit services for all the reporting packages, including to Société Générale.
- b) The loss from the assignment of fixed assets in 2011 amounts to RON 718,768.
- c) The interests paid during the fiscal year for subordinated loans amounted to EUR 3,899,383 (16,534,916 equiv. RON).
- d) The expenses with the simple lease operations made during the year amount to RON 148,522,605.
- e) The financial leasing instalments paid during 2011 by the bank under the contract signed with BRD Sogelease are of EUR 2,197,582 EUR (9,130,744 equiv. RON).



(Amounts in RON unless otherwise specified)

Note 10: Information on employees, directors and executives

	December 31', 2010	December 31', 2011
Personnel remuneration	452,533,581	453,911,414
Pensions	101,041,515	100,122,082
Other personnel expenses	38,108,545	41,720,892
Other expenses with insurance and social		
security	33,555,837	33,920,865
Meal tickets	15,922,555	16,066,789
Total personnel expenses	641,162,033	645,742,042

At the end of 2010, the bank made a cumulated provision of RON 39,100,728 to cover the contractual indemnities given to the employees upon their retirement. In 2011 the provision was increased to RON 48,258,305.

In compliance with the Collective Employment Agreement for 2011, the Bank recognised as charges the social security contribution – private pension fund set up with BRD Fond de Pensii, of a net amount of EUR 200/year/employee.

The Bank did not sign any pension agreements distinct from the pension system in Romania. The pension system in Romania stipulates current payments made by the employer, calculated as a percentage of the current gross payments. These amounts are registered as expenses in the period for which the respective remuneration is due to the employee.

In 2011, the gross allowances paid to the directors were of RON 577,490. The Bank does not have any contractual obligations regarding the payment of pensions to its former executives and directors.

The average number of employees of the Bank in 2011 was of 8,011 people. The average statistically number was determined based on time actually worked. Of the total time allocated is deducted the disease for sick leave, maternity, child care up to 2 years, leave without pay. The total number of employees at the end of 2011 was 8,235 people.



(Amounts in RON unless otherwise specified)

Note 11: TRANSACTIONS WITH PARTIES IN SPECIAL RELATIONS WITH THE CREDIT INSTITUTION

		2010			2011	
Name of item	Group companies	Associated companies	Management	Group companies	Associated companies	Management
LOANS						
Placements, down payments and loans extended	139,189,124	_	1,486,666	433,064,116	_	1,421,260
Related receivables	791,601	_	3,370	632,528	-	4,509
DEBTS	, , , , , ,	I	- ,	- -		, , , , , ,
Loans received	8,201,062,587	-	_	6,836,704,840	_	-
Current accounts and deposits	1,613,279,165	572,490	4,069,447	2,799,434,905	4,305,700	7,022,307
Related debts	4,361,145	8,840	10,429	28,938,417	113,702	39,077
Income from commissions and interests	29,513,691	2,102	75,878	40,351,852	6,458,778	84,762
Expenses with commissions and interests	122,269,889	420,443	540,732	182,376,640	2,409,629	140,399
Off-balance sheet items	122,207,007	420,443	340,732	102,570,040	2,407,027	140,377
Contingent liabilities	433,918,753	_	_	504,195,807	-	_
Commitments	104,839,015	-	114,969	65,684,341	-	95,459

^{*} As at December 31, 2010, the contingent liabilities balance was modified to also consider the guarantees issued for SG Group entities



(Amounts in RON unless otherwise specified)

The parties in special relations with the bank are financed at the market interest rate.

Note 12: INFORMATION REGARDING REPORTABLE SEGMENTS

The Bank provides products and services and operates in geographical areas with similar risks and benefits

Note 13: CONTINGENT LIABILITIES AND COMMITMENTS

The Bank issues letters of guarantee and letters of credit on behalf of its customers. The risk of issuing such guarantees is similar to the risk arising from the lending activity, if the Bank is requested to pay for one of the guaranteed customers. All letters of credit issued by the Bank are collateralized.

All these commitments are acknowledged by the Romanian legislation.

No provisions were created for guarantees issued on the basis of counter guarantees.

Contingent liabilities

	December 31', 2010	December 31', 2011
Letters of bank guarantee issued in favour of the	;	
customers	5,947,963,960	5,409,515,522
Other guarantees given to other credit institutions		
	2,265,123,806	1,961,238,039
Administrative and fiscal guarantees	160,138,947	27,597,633
Letters of credit	0	2,159,850
Confirmations of documentary credits open to	•	
correspondent banks	6,044,588	1,309,664
Total	8,379,271,301	<u>7,401,820,708</u>

Commitments

	December 31', 2010	December 31', 2011
Financing commitments for loans	2,995,395,055	3,930,434,892
Import letters of credit	243,521,491	249,493,412
Payment acceptances and commitments	92,500,000	92,500,000
Bonds to be received	5,967,691	64,885,600
Total	3,337,384,237	4,337,313,903



(Amounts in RON unless otherwise specified)

As at December 31, 2011, the FCY operations made for trading purposes, and which have not reached maturity has the following structure:

Speculative operations

	December 31', 2010	December 31', 2011
Foreign currency to receive versus foreign		
currency to deliver - SWAP	1,338,037,726	1,617,501,106
Foreign currency to deliver against foreign		
currency to receive - SWAP	(1,341,047,276)	(1,615,380,135)
Lei to receive against foreign currency to deliver	2,891,129,183	4,793,656,837
Foreign currency to deliver against lei to receive	(2,855,597,564)	(4,731,224,503)
Foreign currency to receive against lei to deliver	1,191,077,233	2,314,638,738
Lei to deliver against foreign currency to receive	(1,215,625,054)	(2,334,830,802)

Note 14: OTHER INFORMATION:

> Bank network:

As at December 31, 2011, the bank carried out its business through 945 territorial agencies coordinated by 21 groups.

> Assets and liabilities in foreign currency

As at December 31, 2011, the total assets and liabilities in foreign currency expressed in foreign currencies converted into lei, are:

	31 decembrie 2010	31 decembrie 2011
Total assets in foreign currency	24,536,320,158	24,633,483,044
Total liabilities in foreign currency	22,806,763,041	22,463,956,380

> Derivative financial instruments:

Portfolio	Instrument	Active	Passive
transaction	Forward on rate of exchange	22,160,347	16,199,231
transaction	Swap on rate of exchange	41,162,506	25,987,395
transaction	Swap on interest rate	8,730,995	28,606,968
transaction	Options on rate of exchange -CALL	31,367,753	-
transaction	Options on rate of exchange - PUT	-	31,367,753
hedge	Swap on interest rate	-	38,537,480
	Total	<u>103,421,601</u>	<u>140,698,827</u>



(Amounts in RON unless otherwise specified)

> Reconciliation between the accounting and fiscal results:

Other funds	December 31', 2010 500,589,835	December 31', 2011 465,265,368
Capital cost allowance	143,123,350	155,114,819
Dividends received from another Romanian or foreign person Other non taxable incomes Total deductions Corporate tax	2,331,076 251,307,843 396,762,269 103,403,275	2,779,867 397,256,816 555,151,502 96,738,055
Fines, delay penalties and gross-up paid or due to Romanian or foreign authorities, seizures of goods and values	281,479	694,864
Depreciation	128,711,969	138,591,375
Sponsoring expenses provisions and reserves beyond the legal limits	5,885,662 278,091,692	7,515,027 386,519,572
Other non-deductible expenses	53,319,411	101,061,109
Total non-deductible expenses	569,693,488	731,120,002
Assimilated incomes Net accounting income	<i>9,534,805</i> 500,589,835	10,347,796 465,265,368
TAXABLE PROFIT	683,055,859	651,581,664

> Participating Interests:

The information regarding the companies in which the Bank holds participating interests is detailed hereinafter.



NOTES TO THE FINANCIAL STATEMENTS AS AT DECEMBER 31, 2011 (Amounts in RON unless otherwise specified)

No.	Company	Company object	Address	Type of shares	End date of financial year	Currency	Profit/Loss	Share capital	Reseves	BRD quota
1	BRD Corporate Finance SRL CUI: 10210077, J40/1082/1998	Business and management consulting	Ion Mihalache, nr.1-7, etaj 13, sector 1, Bucuresti, 011171	Shares	31.12.2011	RON	-168,178	300,000	417,454	100.00%
2	BRD Sogelease IFN SA CUI: 14080565, J40/6764/2001	Contract-based lending (financial leasing)	Ion Mihalache, nr.1-7, bloc Turn, etaj 12, sector 1, Bucuresti, 011171	Common shares	31.12.2011	RON	19,209,467	9,000,000	133,957,466	99.98%
3	BRD Finance IFN SA CUI: 16334236 J40/6083/2004	Other lending activities	Ion Mihalache, nr.1- 7,etaj 15,cam. 241, sector 1, Bucuresti, 011171 Turn BRD	Common shares	31.12.2011	RON	11,315,280	108,200,000	-33,353,187	49.00%
4	Fondul de Garantare a Creditului Rural IFN SA CUI: 5439903, J40/3050/1994	Other lending activities	Occidentului, nr. 5, sector 1, Bucuresti	Common shares	31.12.2011	RON	13,348,680	10,930,530	14,127,892	33.33%
5	BRD Societate de administrare a fondurilor de pensii private SA. CUI: 22001457, J40/12386/2007	Administration of pension funds – pillars II and III	Splaiul Independentei nr. 15, bloc 100, Tronson 1, etaj 6, sector 5, Bucuresti	Common shares	31.12.2011	RON	-1,992,993	29,980,000	-10,335,789	49.00%
6	ALD Automotive SRL CUI: 17043227, J40/20912/2004	Rental of motor vehicles and small capacity commercial vehicles	Ion Mihalache, nr.1-7, Turn BRD, etaj 3, cam. 202-203, 204, 205-206, 207-209, sector 1, Bucuresti, 011171	Shares	31.12.2011	RON	22,112,006	58,230,750	4,664,834	20.00%
7	Victoria Art & Business Center SA CUI: 16558128, J40/10631/2004	Rental and sub- rental of own or rented real estate properties	Calea Victoriei, nr. 15, et.V, cam. 521 Podium, sector 3, Bucuresti	Common shares	31.12.2011	RON	375,467	1,457,600	4,549,142	3.14%
8	Societatea de Transfer de Fonduri si Decontari- TransFonD SA CUI: 13215516, J40/6820/2000	Other types of financial intermediations	Bd. Ficusului, nr. 1, sector 1, Bucuresti	Common shares	31.12.2011	RON		6,720,000		2.72%



NOTES TO THE FINANCIAL STATEMENTS AS AT DECEMBER 31, 2011 (Amounts in RON unless otherwise specified)

		,		Type of	End date of			Share		BRD
No.	Company	Company object	Address	shares	financial year	Currency	Profit/Loss	capital	Reseves	quota
9	BRD Asigurari de Viata SA CUI: 24870553, J40/20877/2008	Life insurance activities	Splaiul Independentei nr. 15, bloc 100, Tronson 1, etaj 5, sector 5, Bucuresti	Common shares	31.12.2011	RON	-641,900	27,616,500	-4,828,945	49.00%
10	BRD Asset Management SAI SA CUI: 13236071, J40/7066/2000	Fund administration activities	Bucuresti, Str. Clucerul Udricani nr 1-3, bl 106A, sector 3	Common shares	31.12.2011	RON	2,243,503	4,000,000	2,409,863	99.98%
11	Mobiasbanca - Groupe Societe Generale SA	Other monetary intermediation activities	Bd. Stefan cel Mare si Sfint 81-a, Chisinau, MD-2012, Republica Moldova	Common shares	31.12.2011	MDL	69,346,947	100,000,000	555,612,267	20.00%
12	Societe Generale European Business Services SA CUI: 27883477 J40/151/2011	Support service activities	B-dul Ion Mihalache nr. 1-7, et. 5 cam. 234, sector 1, Bucuresti	Common shares	31.12.2011	RON	-4,501,208	8,600,000	0	0.05%
13	Biroul de Credit SA CUI: 16140132, J40/2176/2004	Activities auiliary to financial intermediation (except for insurance and pension funds)	Str. Stanta Vineri nr. 29, etaj 4, sector 3, Bucuresti	Common shares	31.12.2011	RON	3,791,529	4,114,615	8,978,103	18.85%
14	Fondul Roman de Garantare a Creditelor pentru Intreprinzatorii Privati IFN SA CUI:3682077 J40/7657/1993	Other lending activities	Matasari, nr. 46, sector 2, Bucuresti 32292	Common shares	31.12.2011	RON	213,741	16,065,609	10,559,532	6.23%
15	SC Depozitarul Central SA CUI: 9638020, J40/5890/1997	Other types of financial intermediations	B-dul Carol I nr. 34-36, Clădirea IBC Modern, etaj 3, 8 și 9, sector 2, Bucuresti	Common shares	31.12.2011	RON	4,607,456	25,291,953	3,680,575	1.06%
16	Casa de Compensare Bucuresti SA CUI: 8807210, J40/6981/1996	Other types of financial intermediations	B-dul Carol I, nr. 34-36, etaj 12, sector 2, Bucuresti	Common shares	31.12.2011	RON	106,422	6,835,850	-550,781	0.26%
17	Bursa Romana de Marfuri SA CUI: 1562694, J40/19450/1992	Administration of financial markets	Piata Presei Libere, nr. 1, sector 1, Bucuresti	Common shares	31.12.2011	RON	1,190,088	7,552,000	-3,442,542	0.13%



NOTES TO THE FINANCIAL STATEMENTS AS AT DECEMBER 31, 2011 (Amounts in RON unless otherwise specified)

								~-		
No.	Company	Company object	Address	Type of shares	End date of financial year	Currency	Profit/Loss	Share capital	Reseves	BRD quota
18	S.C. Casa Română de Compensație S.A. CUI: 13160771 J32/1014/1998	Intermediation of financial transactions	Str. M. Kogălniceanu nr. 2. Sibiu, județul Sibiu.	Common shares	31.12.2011	RON	-356,533	10,813,500	1,780,954	0.37%
19	Fondul de Compensare a Investitorilor CUI: 18005590 J40/16596/2005	Other financial intermediation	B-dul Carl I nr. 34-36, etaj 12, camera 10, sector 2, Bucuresti	Common shares	31.12.2011	RON	356,236	344,350	15,286,621	0.44%
20	Bursa de Valori Bucuresti CUI: 17777754 J40/12328/2005	Administration of financial markets	B-dul Carl I nr. 34-36, etaj 13-14, sector 2, Bucuresti	Common shares	31.12.2011	RON		76,741,980		1.48%
21	Somesbalastiere SA CUI: 203048; J12/28/1991		Cluj-Napoca, str. Orăștiei nr. 2A, jud. Cluj.	Common shares	31.12.2011	RON		216,194		0.3896%
22	Bil Investitii SA CUI: 18284959 J40/515/2011		B-dul Independentei nr. 16, bl. B5, cam. 22B, Braila, jud. Braila.	Common shares	31.12.2011	RON		16,077,925		0.0040%
23	Landouamiiopt SA CUI: 23634279 J17/1490/2008		Spl. Nicolae Titulescu nr. 5, et. 2, biroul 17, Pavilion Administrativ, Timisoara, jud. Timis.	Common shares	31.12.2011	RON		563,889		0.0021%
24	ValmParticipatii SA CUI: 23656633 J38/1074/2008		Str. Calea lui Traian nr. 171, bl. 7 et. 1, cam. 32, Ramnicu Valcea, jud. Valcea.	Common shares	31.12.2011	RON		3,600,000		0.0020%
25	Minointerest SA CUI: 23631175 J09/522/2009		B-dul Independentei bl. B5, cam. 20, Braila, jud. Braila.	Common shares	31.12.2011	RON		1		0.0000%
26	SPV Investis Imob SA CUI: 21285989 J40/4600/2007		Bucureşti, B-dul Pierre de Coubertin nr. 3-5, sector 2.	Common shares	31.12.2011	RON		5,865,700		0.0307%
27	VISA				31.12.2012					
28	Swift				31.12.2011					



(Amounts in RON unless otherwise specified)

> Preparation of financial statements

These financial statements prepared for the year ended on December 31, 2011 are individual financial statements.

> Risk management

Risk management is ensured by the Bank in compliance with the norms of the National Bank of Romania and by fully applying the procedures of the Société Générale Group, the parent company of the bank, the expertise of which is worldwide acknowledged.

This management is made within the limits and powers attributed to operational officers. Exposures are regularly reviewed by specialized committees made up of the bank management (Risk Committee, Asset and Liabilities Management Committee, Credit Committee).

Main types of risks:

Market risk:

The market risk is the risk of loss related to the changes in the market variables, such as interest rates and rates of exchange.

Foreign exchange risk

The foreign exchange risk is related to the variation of the rates of exchange. The bank manages the foreign exchange risk by using limits for the foreign exchange positions opened at the level of each foreign currency and of the global foreign exchange position (more restrictive limits than the ones imposed by the National Bank of Romania), monitoring on a daily basis a synthetic ratio (Value at risk) on the foreign exchange position.

Interest rate risk

The interest rate risk is related to the fluctuation in the interest rates. The Bank manages this risk by monitoring the structure/gaps of the assets and liabilities on due date/maturity intervals and by using a limit of sensitivity of the balance sheet structure to the interest rate risk.

Credit risk:

The credit risk represents the loss which the Bank would incur if counterparty or another partner failed to meet its contractual obligations. The credit risk is implicit in traditional banking products – loans, credit commitments and other contingent liabilities, such as the letters of credit – but also in contracts of the derivatives type.



(Amounts in RON unless otherwise specified)

The bank limits its exposure both towards individual counterparties and groups of corporate customers by credit limits established at the time of the analysis. The limit value depends on quantitative factors, such as the customer's position and financial performance, the industry position, but also on qualitative factors, such as the management quality and the structure of the shareholders. The exposure against the authorised limits is monitored on a continuous basis. For the private customers, the bank uses an acceptance scoring system, which is validated permanently.

<u>Liquidity risk:</u>

The liquidity risk is associated either to the difficulty in raising necessary funds in order to meet the commitments, or to the inability to sell a financial asset in due time and at its fair value. The Bank's approach of liquidity risk management begins with the elaboration of a strategy on liquidity, approved by the Bank's Management. Based on this strategy, the Bank permanently monitors/adjusts the differences between its assets and liabilities, on time intervals, depending on the duration remaining between the balance sheet date and the maturity date.

> Subsequent events

No significant subsequent events that would affect the financial statements were noticed.